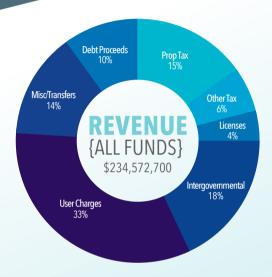
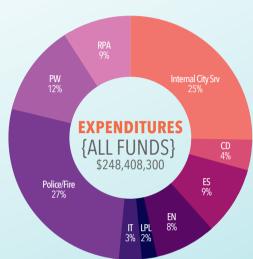
FY 2023 BUDGET-IN-BRIEF

VISION: TO BE THE COMMUNITY OF CHOICE IN TAMPA BAY






 PROPERTY TAXES 	\$36.0M
 OTHER TAXES 	\$13.7M
 LICENSES & PERMITS 	\$10.2M
 INTERGOVERNMENTAL 	\$41.2M
 USER CHARGES 	\$76.9M
 MISC/TRANSFERS 	\$32.9M
 DEBT PROCEEDS 	\$23.6M
 INTERNAL CITY SERVICES 	\$60.9M
 COMMUNITY DEVELOPMENT 	\$10.9M
 ENVIRONMENTAL SERVICES 	\$23.1M
 ENGINEERING SERVICES 	\$20.4M
• LIBRARY	\$5.1M
 INFORMATION TECHNOLOGY 	\$8.1M
 POLICE/FIRE & RESCUE 	\$67.3M
PUBLIC WORKS	\$30.1M
RECREATION, PARKS & ARTS	\$22.3M



976 FULL-TIME **EMPLOYEES** { †=10 }



FY2023 STRATEGIC INVESTMENTS



FOCUS ON **SUSTAINABILITY**

Energy Program Administrator (1 FTE)
Community Homeless Services
Organizational Training & Development Plan, Phase II
Affordable Housing Partnerships
Wastewater Quality Improvement Projects



FOCUS ON PUBLIC HEALTH & SAFETY

Streets & Stormwater Maintenance Technicians (2.00 FTE)
Annual Pavement Rehabilitation and Preservation Program
Medic Unit 41 (4.00 FTE Paramedics - County Funded)
Stormwater Asset Inventory Completion
Police Firearm, Technology & Equipment Upgrades



FOCUS ON **COMMUNITY PRIDE**

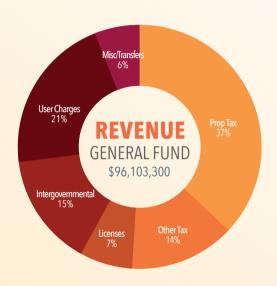
Central Park Performing Arts Center Renovations Southwest Pool & Dive Tower Repairs & Renovations Downtown Administrator (1.00 FTE) Parks Administration & Train Shed Reconstruction Neighborhood Park & Public Space Improvements



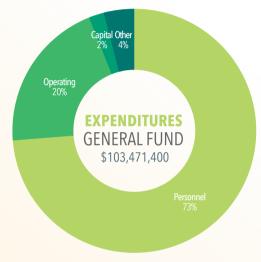
FY 2023 BUDGET-IN-BRIEF

MISSION: TO PROVIDE SUPERIOR SERVICES THAT INSPIRE





- PROPERTY TAXES
 OTHER TAXES
 LICENSES & PERMITS
 INTERGOVERNMENTAL
 USER CHARGES/FINE
 MISC/TRANSFERS
 \$5.4M
- PERSONNEL \$75.7M
 OPERATING \$21.1M
 CAPITAL \$2.4M
 OTHER \$4.3M





MONTHLY PROPERTY TAX RECEIPT

Internal City Services	\$6.62
Community Development	\$1.92
City Infrastructure	\$4.38
Information Technology	\$3.44
Library	\$3.11
Public Safety	\$34.65
Recreation, Parks & Arts	\$9.02

TOTAL

\$63.15

VIEW THE COMPLETE BUDGET @ LARGO.COM/FINANCIALCENTER