MONTHLY

Northglenn

1

REPORT





MALEAD I

TAL MANALY MUTCHING

CONTENTS



0 <mark>3 - 0</mark> 4


TICKETS WRITTEN

05 MONEY COLLECTED

> 06 CLOSED CASES

> > 07-09 FIREWORKS





FAST FACTS

There were a total of 425 hearings scheduled in Court in December 2022.

293 hearings were held either virtually or in-person, a 68% attendance success rate.

132 defendants did not appear for Court.

There were a total of 99 Stay of Execution cases pending with the Court for failure to pay. The Top-3 most common citations in Municipal Court for November were Speeding 10-19 over (67), Careless Driving (43), and No Insurance in Possession (20).

72 Defendants made their payment.

27

Defendants had an extension granted.

TICKETS

WRITTEN

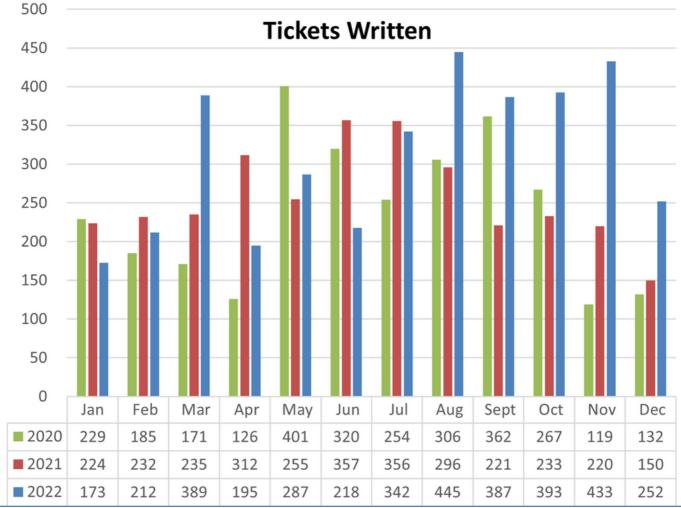


Ticket Type	December 2022	December 2021	2022 YTD	2021 YTD
Traffic	208	176	2,285	2,377
Parking	6	5	103	46
Criminal	34	21	398	363
Criminal - Juvenile	4	9	85	78
Animal Control	Ο	4	24	25
Code / Zoning	Ο	5	39	52
Totals	252	220	3,474	2,941

TICKETS

WRITTEN





Tickets are up 68% from December 2021, and up 91% from December 2020. This year to date, from 2021, tickets are up 21%, and are up 30% from 2020.

MONEY

COLLECTED

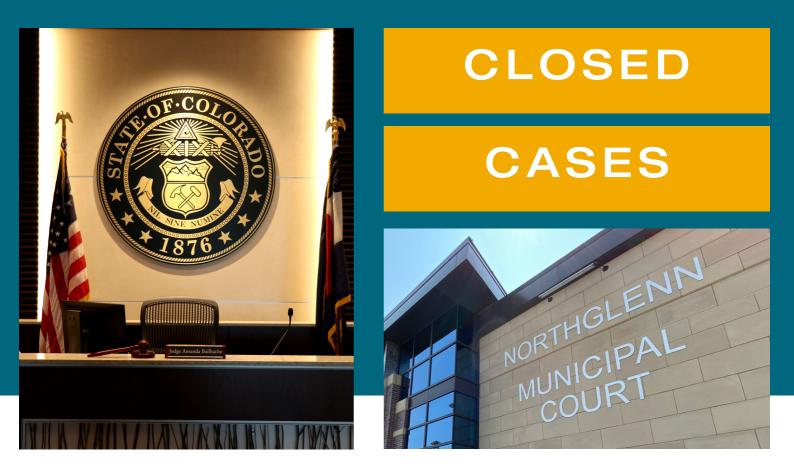


FINES COLLECTED

Fine Type	December 2022	December 2021	2022 YTD	2021 YTD
Traffic Fines	\$52,215	\$29,805	\$494,544	\$483,286
Parking Fines	\$480	\$100	\$1,980	\$1,095
Criminal Fines	\$1,056	\$5,495	\$49,963	\$86,711
General Violation Fines	\$320	\$565	\$2,793	\$3,865
Total Fines	\$54,071	\$35,965	\$549,280	\$574,957

COSTS AND FEES COLLECTED

Costs and Fees Type	December 2022	December 2021	2022 YTD	2021 YTD
Court Costs	\$4,192	\$3,180	\$44,426	\$47,445
Bond Forfeitures	\$50	\$100	\$90	\$625
Bond Fees	\$30	\$0	\$231	\$ 0
OJ/W Fees	\$60	\$450	\$3,450	\$12,470
Victim Surcharge	\$2,850	\$1,735	\$26,995	\$27,015
Total Costs and Fees	\$7,182	\$5,465	\$75,191	\$87,555
Total Collected	\$61,253	\$41,430	\$624,471	\$662,512



Fine Type	December 2022	December 2021	2022 YTD	2021 YTD
Traffic	291	176	2,651	2,740
Parking	9	1	47	64
Criminal	36	24	330	335
Criminal - Juvenile	4	8	62	110
Animal Control	1	4	20	23
Code / Zoning	3	11	43	60
Totals	344	224	3,153	3,332

2020 FIREWORKS

AT A GLANCE

		1		
Case Status	Sep	Oct	Nov	Dec
Paid in Full	23	35	38	42
Payment Plan	44	39	27	29
Warrant Fail to Appear	7	6	7	6
Not Guilty-Trials	9	5	2	1
Arraignment Continued	8	1	1	1
Show Cause-Fail to Pay	ο	4	4	2
Collections	Ο	1	12	11
Dismissed	0	0	1	0
Totals	91	91	92	92

There were 92 tickets written for Fireworks in 2020

2021 FIREWORKS AT A GLANCE

Case StatusJanFebMarAprMayJunJulAugSepOctNovDecPaid in Full424549525355608385889597Payment Plan262318181916206863615746Warrant Pappear555433313111212Not Guilty- Trials20554331313111212Not Guilty- Trials2001179355722Not Guilty- Trials11111111111111Not Guilty- Trials111								J.	2				
Image relationImage	Case Status	Jan	Feb	Mar	Apr	May	Jun	Jul	Aug	Sep	Oct	Nov	Dec
Plan 26 25 18 18 19 16 20 68 63 61 57 46 Warrant Fail to Appear 5 5 5 5 5 4 3 33 13 13 11 12 12 Not Guilty- Trials 2 0 0 0 0 10 11 66 4 1 00 0 Arraignment Continued 0 0 0 1 7 93 5 5 7 2 2 Show Cause-Fail to Pay 1 1 1 7 93 5 5 7 2 2 Collections 13 14 16 15 18 22 2 1 3 Dismissed 15 15 13 14 16 15 18 22 29 32 39 Dismissed 1 3 3 3 3 3	Paid in Full	42	45	49	52	53	55	60	83	85	88	95	97
Fail to Appear55543313111212Not Guilty- Trials200001164100Arraignment Continued001179355722Show Cause-Fail to Pay11210011793555722Collections151515161616151822293239Dismissed133333333444Totals9292929394100196196198203203203	-	26	23	18	18	19	16	20	68	63	61	57	46
Trials 2 0 0 0 0 0 1 6 4 1 0 0 0 Arraignment Continued 0 0 0 1 1 7 93 5 5 7 2 2 Show Cause-Fail to Pay 1 1 2 1 0 0 0 1 1 1 7 93 5 5 7 2 2 Show Cause-Fail to Pay 1 1 2 1 0 0 1 0 2 2 1 3 Collections 15 15 15 13 14 16 15 18 22 29 32 39 Dismissed 1 3 3 3 3 3 3 3 4 4 4 4 Totals 92 92 92 93 93 94 100 196 196 198 203 203 203	Fail to	5	5	5	5	4	3	3	13	13	11	12	12
ContinuedOOOIII<	-	2	0	0	0	Ο	0	1	6	4	1	0	0
Cause-Fail to Pay112100102213Collections151515131416151822293239Dismissed133333334444Totals9292929394100196196198203203203		Ο	0	0	1	1	7	93	5	5	7	2	2
Image: Marking and Mark	Cause-Fail	1	1	2	1	0	0	1	0	2	2	1	3
Totals 92 92 92 93 94 100 196 198 203 203 203	Collections	15	15	15	13	14	16	15	18	22	29	32	39
	Dismissed	1	3	3	3	3	3	3	3	4	4	4	4
	Totals	92	92	92	93		100			198	203	203	203

There were 111 tickets written for Fireworks in 2021.

2022 FIREWORKS AT A GLANCE

							Jeg-	2			1	
Case Status	Jan	Feb	Mar	Apr	Мау	Jun	Jul	Aug	Sep	Oct	Nov	Dec
Paid in Full	102	105	111	118	125	133	135	147	147	151	154	155
Payment Plan	53	47	42	35	29	22	19	22	23	18	13	12
Warrant Fail to Appear	11	10	10	8	10	10	9	12	10	9	10	9
Not Guilty- Trials	0	0	0	0	0	0	0	1	1	0	0	0
Arraignment Continued	0	1	1	2	0	2	20	0	1	0	0	0
Show Cause-Fail to Pay	0	2	1	0	0	0	0	0	0	0	1	0
Collections	33	34	34	36	35	34	36	37	37	40	40	42
Dismissed	4	4	4	4	4	4	4	4	4	5	5	5
Totals	203	203	203	203	203	205	223	223	223	223	223	223

There have been 20 fireworks tickets written for this year.