MONTHLY

REPORT



NORTHGLENN MUNICIPAL COURT

MALEAN D

TAL MANALY MUTCHING



1

CONTENTS



0 <mark>3 - 0</mark> 4


TICKETS WRITTEN

05 MONEY COLLECTED

> 06 CLOSED CASES

> > 07-09 FIREWORKS





FAST FACTS

There were a total of 415 hearings scheduled in Court in January 2023.

280 hearings were held either virtually or in-person, a 67% attendance success rate.

135 defendants did not appear for Court.

There were a total of 102 Stay of Execution cases pending with the Court for failure to pay. The Top-3 most common citations in Municipal Court for January were Speeding 10-19 over (128), Careless Driving (50), and Failed to Stop at Stop Sign (39).

68 Defendants made their payment.

34

Defendants had an extension granted.

TICKETS

WRITTEN

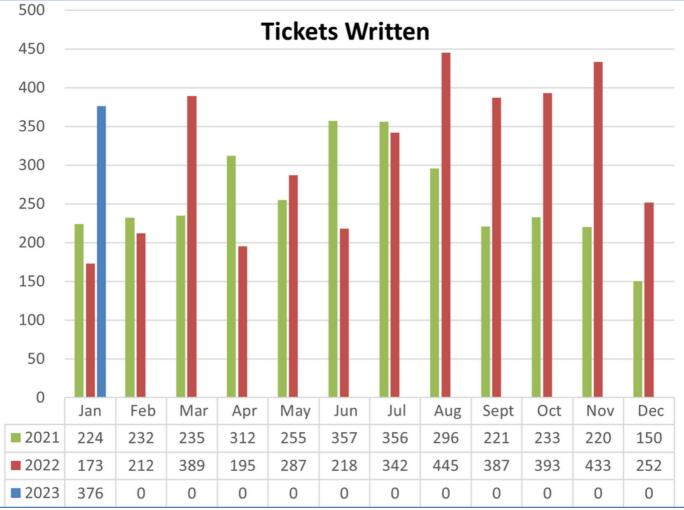


Ticket Type	January 2023	January 2022	2023 YTD	2022 YTD
Traffic	311	137	311	137
Parking	9	7	9	7
Criminal	33	23	33	23
Criminal - Juvenile	10	4	10	4
Animal Control	6	2	6	2
Code / Zoning	7	Ο	7	Ο
Totals	376	173	376	173

TICKETS

WRITTEN





Tickets are up 117% from January 2022, and up 68% from January 2021. This year to date, from 2022, tickets are up 117%, and are up 68% from 2021.

MONEY

COLLECTED

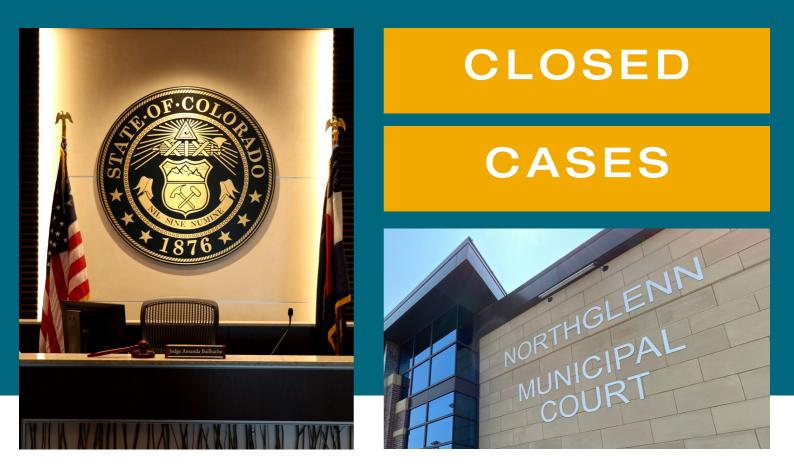


FINES COLLECTED

Fine Type	January 2023	January 2022	2023 YTD	2022 YTD
Traffic Fines	\$47,620	\$32,821	\$47,620	\$32,821
Parking Fines	\$275	\$245	\$245 \$275	
Criminal Fines	\$1,522	\$7,270	\$1,522	\$7,270
General Violation Fines	\$575	\$100	\$575	\$100
Total Fines	\$49,992	\$40,436	\$49,992	\$40,436

COSTS AND FEES COLLECTED

Costs and Fees Type	January 2023	January 2022	2023 YTD	2022 YTD
Court Costs	\$4,270	\$4,430	\$4,270	\$4,430
Bond Forfeitures	\$ 0	\$ 0	\$ 0	\$ 0
Bond Fees	\$20	\$0	\$20	\$ 0
OJ/W Fees	\$30	\$630	\$30	\$630
Victim Surcharge	\$2,620	\$1,940	\$2,620	\$1,940
Total Costs and Fees	\$6,940	\$7,000	\$6,940	\$7,000
Total Collected	\$56,932	\$47,436	\$56,932	\$47,436



Fine Type	January 2023	January 2022	2023 YTD	2022 YTD
Traffic	243	174	243	174
Parking	88	2	88	2
Criminal	16	15	16	15
Criminal - Juvenile	6	3	6	3
Animal Control	2	2	2	2
Code / Zoning	7	1	7	1
Totals	362	197	362	3,332

2020 FIREWORKS

AT A GLANCE

		1		
Case Status	Sep	Oct	Nov	Dec
Paid in Full	23	35	38	42
Payment Plan	44	39	27	29
Warrant Fail to Appear	7	6	7	6
Not Guilty-Trials	9	5	2	1
Arraignment Continued	8	1	1	1
Show Cause-Fail to Pay	ο	4	4	2
Collections	Ο	1	12	11
Dismissed	0	0	1	0
Totals	91	91	92	92

There were 92 tickets written for Fireworks in 2020

2021 FIREWORKS AT A GLANCE

Case Status Jan Feb Mar Apr May Jun Jul Avg Sep Oct Nov Dec Paid in Full 42 455 49 52 53 55 60 83 85 88 95 97 Payment Plan 26 23 18 18 19 16 20 68 63 61 57 46 Warrant Fail to Appear 5 5 5 5 4 3 33 13 11 12 12 Not Cuilty- Trials 2 0 0 0 0 10 11 6 4 1 0 0 Arraignment Continued 0 0 0 1 1 7 93 5 5 7 2 2 Show Cause-Fail to Pay 1 1 2 1 0 1 1 1 3 3 3 3 3 3<								J.	2			T -	
Image of the payment plane Image of the plane <th< th=""><th>Case Status</th><th>Jan</th><th>Feb</th><th>Mar</th><th>Apr</th><th>May</th><th>Jun</th><th>Jul</th><th>Aug</th><th>Sep</th><th>Oct</th><th>Nov</th><th>Dec</th></th<>	Case Status	Jan	Feb	Mar	Apr	May	Jun	Jul	Aug	Sep	Oct	Nov	Dec
Plan 26 23 18 18 19 16 20 68 63 61 57 46 Warrant Fail to Appear 5 5 5 5 4 3 3 13 13 11 12 12 Not Guilty- Trials 2 0 0 0 0 10 11 66 4 1 00 0 Arraignment Continued 0 0 0 1 7 93 5 5 7 2 2 Show Cause-Fail to Pay 1 1 1 7 93 5 5 7 2 2 Collections 13 14 16 15 18 22 1 3 3 Dismissed 15 15 13 14 16 15 18 22 29 32 39 Dismissed 1 3 3 3 3 3 3	Paid in Full	42	45	49	52	53	55	60	83	85	88	95	97
Fail to Appear55543313111212Not Guilty- Trials200001164100Arraignment Continued001179355722Show Cause-Fail to Pay11210011793555722Collections151515161616151822293239Dismissed133333333444Totals9292929394100196196198203203203203	-	26	23	18	18	19	16	20	68	63	61	57	46
Trials 2 0 0 0 0 0 1 6 4 1 0 0 0 Arraignment Continued 0 0 0 1 1 7 93 5 5 7 2 2 Show Cause-Fail to Pay 1 1 2 1 0 0 0 1 1 1 7 93 5 5 7 2 2 Show Cause-Fail to Pay 1 1 2 1 0 0 1 0 2 2 1 3 Collections 15 15 15 13 14 16 15 18 22 29 32 39 Dismissed 1 3 3 3 3 3 3 3 4 4 4 4 Totals 92 92 92 93 93 94 100 196 198 203 203 203	Fail to	5	5	5	5	4	3	3	13	13	11	12	12
ContinuedOOOIII<	-	2	0	0	0	Ο	0	1	6	4	1	0	0
Cause-Fail to Pay112100102213Collections151515131416151822293239Dismissed133333334444Totals9292929394100196196198203203203		0	0	0	1	1	7	93	5	5	7	2	2
Image: Marking and Mark	Cause-Fail	1	1	2	1	0	0	1	0	2	2	1	3
Totals 92 92 92 93 94 100 196 198 203 203 203	Collections	15	15	15	13	14	16	15	18	22	29	32	39
	Dismissed	1	3	3	3	3	3	3	3	4	4	4	4
	Totals	92	92	92	93		100			198	203	203	203

There were 111 tickets written for Fireworks in 2021.

2022 FIREWORKS AT A GLANCE

Case StatusJanFebMarAprMayJunJunMaySepOctNovDecPaid in Full102105111118125133135147147151153Payment Plan534742352922192223181312Warrant Fail to Appear111010810101010201210131413Not Guilty- Trials000001010101010101010Arraignment Continued01112021011101010Show Conser-Fail Contexer-Fail1334343435343635343636363730101010Show Conser-Fail33343436353436363737404041Dismissed44444444444444444342363323 <t< th=""><th></th><th></th><th></th><th></th><th></th><th></th><th></th><th>1º</th><th>2</th><th></th><th></th><th>T</th><th></th></t<>								1º	2			T	
Payment Plan 53 47 42 35 29 22 19 22 23 18 13 12 Warrant Fail to Appear 11 10 12 35 29 22 19 22 23 18 13 12 Warrant Fail to Appear 11 10 10 8 10 10 9 12 10 9 10 9 10 9 10 9 10 9 10 9 10 9 10 9 10 9 10 9 10 9 10 9 10 10 9 10 10 9 10	Case Status	Jan	Feb	Mar	Apr	Мау	Jun	Jul	Aug	Sep	Oct	Nov	Dec
Plan S3 47 42 S5 29 22 19 22 23 18 13 12 Warrant Fail to Appear 11 10 10 88 10 10 9 12 10 9 10 9 Not Guilty- Trials 0 0 0 0 0 0 11 1 0 0 0 Arraignment Continued 0 1 1 2 0 2 20 1 1 0 0 0 Show Cause-Fail to Pay 0 2 1 0 1 0 0 0 0 0 0 0 0 0 0 0 <td< td=""><td>Paid in Full</td><td>102</td><td>105</td><td>111</td><td>118</td><td>125</td><td>133</td><td>135</td><td>147</td><td>147</td><td>151</td><td>154</td><td>155</td></td<>	Paid in Full	102	105	111	118	125	133	135	147	147	151	154	155
Fail to Appear111010810109121091099Not Guilty- Trials00000000111000Arraignment Continued011120220011000Show Cause-Fail to Pay011120220010000Show Cause-Fail to Pay02100000000000Show Cause-Fail to Pay02100000000000Show Cause-Fail to Pay0210000000000000Show Cause-Fail to Pay021000	-	53	47	42	35	29	22	19	22	23	18	13	12
Trials 0 0 0 0 0 0 0 1 1 0 0 0 0 Arraignment Continued 0 1 1 2 0 2 20 0 1 0 <t< td=""><td>Fail to</td><td>11</td><td>10</td><td>10</td><td>8</td><td>10</td><td>10</td><td>9</td><td>12</td><td>10</td><td>9</td><td>10</td><td>9</td></t<>	Fail to	11	10	10	8	10	10	9	12	10	9	10	9
ContinuedOIII<	-	0	0	0	0	0	0	0	1	1	0	0	0
Cause-Fail to PayO21OOOOOOOIOCollections333434363534363737404042Dismissed44444444555Totals203203203203205223223223223223223		0	1	1	2	0	2	20	0	1	0	0	0
Image: Dispute series Image: Dispute se	Cause-Fail	0	2	1	0	0	0	0	0	0	0	1	0
Totals 203 <t< td=""><td>Collections</td><td>33</td><td>34</td><td>34</td><td>36</td><td>35</td><td>34</td><td>36</td><td>37</td><td>37</td><td>40</td><td>40</td><td>42</td></t<>	Collections	33	34	34	36	35	34	36	37	37	40	40	42
	Dismissed	4	4	4	4	4	4	4	4	4	5	5	5
	Totals	203	203	203	203				223	223	223	223	223

There have been 20 fireworks tickets written in 2022.

2023 FIREWORKS AT A GLANCE

						/)j	2			1	
Case Status	Jan	Feb	Mar	Apr	May	Jun	Jul	Aug	Sep	Oct	Nov	Dec
Paid in Full	157											
Payment Plan	10											
Warrant Fail to Appear	9											
Not Guilty- Trials	0											
Arraignment Continued	0											
Show Cause-Fail to Pay	0											
Collections	42											
Dismissed	5											
Totals	223											
										JAS.		

There have been no fireworks tickets written for this year.