Report of Audit

on the

Financial Statements

of the

Borough of Roselle

in the

County of Union New Jersey

for the

Year Ended December 31, 2019

<u>INDEX</u>

	<u>PAGES</u>
PART I	
Independent Auditor's Report	1-3
Independent Auditor's Report on Internal Control Over Financial Reporting and on Compliance and Other Matters Based on an Audit of Financial Statements Performed in Accordance with Government Auditing Standards	4-5
	EXHIBITS
Financial Statements - Regulatory Basis	
Current Fund	
Balance Sheets - Regulatory Basis Statements of Operations and Change in Fund Balance - Regulatory Basis Statement of Revenues - Regulatory Basis - Year Ended December 31, 2019 Statement of Expenditures - Regulatory Basis - Year Ended December 31, 2019	"A" "A-1" "A-2" "A-3"
<u>Trust Fund</u>	
Balance Sheets - Regulatory Basis	"B"
General Capital Fund	
Balance Sheets - Regulatory Basis Statement of Fund Balance - Regulatory Basis	"C" "C-1"
Public Assistance Trust Fund	
Balance Sheets - Regulatory Basis	"E"
General Fixed Assets Account Group	
Balance Sheets - Regulatory Basis-(Unaudited)	"F"
	<u>PAGES</u>
Notes to Financial Statements	6-36

INDEX (CONTINUED)

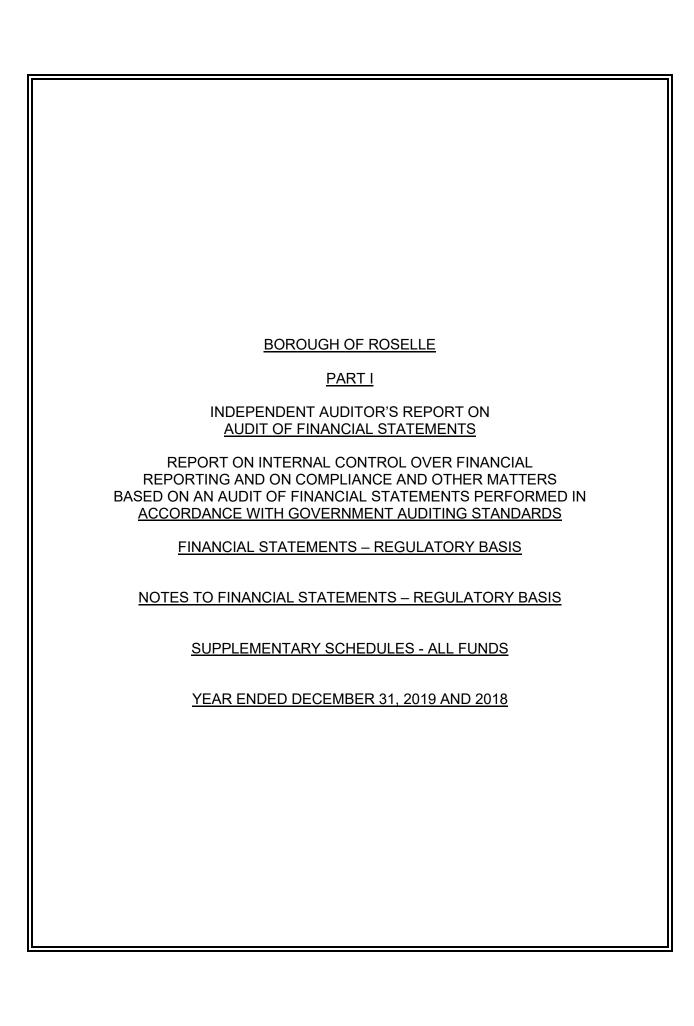
Supplementary Schedules - All Funds

<u> </u>	XHIBITS
<u>Current Fund</u>	
Schedule of Cash - Collector-Treasurer	"A-4"
Schedule of Change Fund	"A-5"
Schedule of Tax Overpayments	"A-6"
Schedule of Grants Receivable	"A-7"
Schedule of Taxes Receivable and Analysis of Property Tax Levy	"A-8"
Schedule of Tax Title Liens	"A-9"
Schedule of Property Acquired for Taxes (at Assessed Valuation)	"A-10"
Schedule of Revenue Accounts Receivable	"A-11"
Schedule of Reserve for Tax Map and Revision and Recodification of Ordinances	"A-12"
Schedule of Due from State of New Jersey for Senior Citizens and Veterans Deductions	s "A-13"
Schedule of Reserve for Grants Appropriated	"A-14"
Schedule of Due Roselle Public Library	"A-15"
Schedule of Interfunds	"A-16"
Schedule of Year 2018 Appropriation Reserves	"A-17"
Schedule of Reserve for Grants - Unappropriated	"A-18"
Schedule of Due Current Fund	"A-19"
Schedule of Reserve for Marriage Licenses Due State	"A-20"
Schedule of Prepaid Taxes	"A-21"
Schedule of County Taxes	"A-22"
Schedule of Local District School Tax Payable	"A-23"
Schedule of Encumbrances Payable	"A-24"
Schedule of Deferred Charges	"A-25"
Schedule of Encumbrances Payable - Grant Fund	"A-26"
Schedule of Due State of New Jersey	"A-27"
Schedule of DCA Fees - Due State of New Jersey	"A-28"
Schedule of Due General Capital Fund	"A-29"
Schedule of Due Prepaid Insurance	"A-30"
<u>Trust Fund</u>	
Schedule of Cash - Collector-Treasurer	"B-1"
Schedule of Reserve for Tax Title Lien Redemptions and Premiums	"B-2"
Schedule of Due Current Fund-Animal Control Trust Fund	"B-3"
Schedule of Due State of New Jersey-Animal Control License Fees	"B-4"
Schedule of Reserve for Animal Control Fund Expenditures	"B-5"
Schedule of Reserve for Public Defender	"B-6"
Schedule of Parking Offense Adjudication Act Fund	"B-7"
Schedule of State Unemployment Insurance	"B-8"
Schedule of Payroll Deductions Payable	"B-9"
Schedule of Due from County of Union-Community Development Block Grant	"B-10"
Schedule of Reserves for County of Union-Community Development Block Grant	"B-11"
Schedule of Reserve for Special Law Enforcement	"B-12"
Schedule of Reserve for Miscellaneous Reserves	"B-13"
Schedule of Due Current Fund	"B-14"
Schedule of Due General Capital Fund	"B-15"

INDEX (CONTINUED)

EXHIBITS

Supplementary Schedules - All Funds (Continued)	
General Capital Fund	
Schedule of Cash - Treasurer Analysis of General Capital Cash and Investments Schedule of Deferred Charges to Future Taxation - Funded Schedule of Deferred Charges to Future Taxation - Unfunded Schedule of Capital Improvement Fund Schedule of Grants Accounts Receivable Schedule of Improvement Authorizations Schedule of Green Trust Loans Payable Schedule of General Serial Bonds Schedule of General Serial Bonds Schedule of Due Other Trust Fund Schedule of Bond Anticipation Notes Schedule of Due from Current Fund Schedule of Reserve for Basketball Court Improvements Schedule of Reserve for Unidentified Receipts Schedule of Environmental Infrastructure Loan Payable Schedule of Reserve to Pay Debt Schedule of Bonds and Notes Authorized But Not Issued	"C-2" "C-3" "C-4" "C-5" "C-6" "C-7" "C-8" "C-9" "C-10" "C-11" "C-12" "C-14" "C-15" "C-16" "C-16" "C-17" "C-18" "C-20"
Public Assistance Trust Fund	
Schedule of Public Assistance Cash - Treasurer Schedule of Public Assistance Cash and Reconciliation per N.J.S.A. 40A:5-5 Schedule of Public Assistance Cash and Reconciliation as of December 31, 2019	"E-1" "E-2" "E-3"
PART II	<u>PAGES</u>
Statistical Data	37-39
Officials in Office and Surety Bonds	40
General Comments and Recommendations	41-45



308 East Broad Street, Westfield, New Jersey 07090-2122
Telephone 908-789-9300 Fax 908-789-8535
E-mail info@scnco.com

INDEPENDENT AUDITOR'S REPORT

The Honorable Mayor and Members of the Borough Council Borough of Roselle County of Union Roselle, New Jersey 07203

Report on the Financial Statements

We have audited the accompanying balance sheets - regulatory basis of the various individual funds of the Borough of Roselle, as of December 31, 2019 and 2018, the related statements of operations and changes in fund balance - regulatory basis for the years then ended, and the related statement of revenues - regulatory basis and statement of expenditures - regulatory basis of the various individual funds for the year ended December 31, 2019, and the related notes to the financial statements, which collectively comprise the Borough's regulatory financial statements as listed in the table of contents

Management's Responsibility for the Financial Statements

Management is responsible for the preparation and fair presentation of these financial statements in accordance with the regulatory basis of accounting prescribed by the Division of Local Government Services, Department of Community Affairs, State of New Jersey. Management is also responsible for the design, implementation, and maintenance of internal control relevant to the preparation and fair presentation of financial statements that are free from material misstatements, whether due to fraud or error.

Auditor's Responsibility

Our responsibility is to express an opinion on these regulatory financial statements based on our audit. We conducted our audit in accordance with auditing standards generally accepted in the United States of America, the audit requirements prescribed by the Division of Local Government Services, Department of Community Affairs, State of New Jersey (the "Division"), and the standards applicable to financial audits contained in *Government Auditing Standards*, issued by the Comptroller General of the United States Those standards and provisions require that we plan and perform the audit to obtain reasonable assurance about whether the financial statements are free of material misstatement.

SUPLEE, CLOONEY & COMPANY

An audit involves performing procedures to obtain audit evidence about the amounts and disclosures in the regulatory financial statements. The procedures selected depend on the auditor's judgment, including the assessment of the risks of material misstatement of the financial statements, whether due to fraud or error. In making those risk assessments, the auditor considers internal control relevant to the Borough of Roselle's preparation and fair presentation of the financial statements in order to design audit procedures that are appropriate in the circumstances, but not for the purpose of expressing an opinion on the effectiveness of the Borough of Roselle's internal control. Accordingly, we express no such opinion. An audit also includes evaluating the appropriateness of accounting policies used and the reasonableness of significant accounting estimates made by management, as well as evaluating the overall presentation of the regulatory financial statements.

We believe that the audit evidence we have obtained is sufficient and appropriate to provide a basis for our audit opinions.

Basis for Adverse Opinion on U.S Generally Accepted Accounting Principles.

As described in Note 1 of the regulatory financial statements, the regulatory financial statements are prepared by the Borough of Roselle on the basis of the financial reporting provisions prescribed by the Division of Local Government Services, Department of Community Affairs, State of New Jersey, which is a basis of accounting other than accounting principles generally accepted in the United States of America, to meet the requirements of New Jersey.

The effects on the financial statements of the variances between the regulatory basis of accounting described in Note 1 and accounting principles generally accepted in the United States of America, although not reasonably determinable, are presumed to be material.

Adverse Opinion on U.S. Generally Accepted Accounting Principles

In our opinion, because of the significance of the matter discussed in the "Basis for Adverse Opinion on U.S Generally Accepted Accounting Principles" paragraph, the financial statements referred to above do not present fairly, in accordance with accounting principles generally accepted in the United States of America, the financial position of the various individual funds of the Borough of Roselle as of December 31, 2019, or the results of its operations and changes in fund balance for the year then ended or the statement of revenues or statement of expenditures for the year ended December 31, 2019.

Basis for Qualified Opinion on regulatory Basis of Accounting

The Statement of General Fixed Assets was unaudited because the detailed amounts in support of the statements are not presently available.

Opinion on Regulatory Basis of Accounting

In our opinion, except for the effects of such adjustments, if any, that might have been necessary had the Statement of General Fixed Assets been audited, the regulatory financial statements referred to above present fairly, in all material respects, the regulatory basis balances sheets of the various individual funds as of December 31, 2019, the regulatory basis statement of operations and changes in fund balance for the year then ended and the regulatory basis statement of revenues and expenditures and changes in fund balance for the year ended December 31, 2019 in accordance with the basis of financial reporting prescribed by the Division of Local Government Services, Department of Community Affairs, State of New Jersey as described in Note 1.

SUPLEE, CLOONEY & COMPANY

Other Matters

Other Information

Our audit was conducted for the purpose of forming opinions on the financial statements that collectively comprise the Borough of Roselle's regulatory financial statements. The supplementary information, schedules and data listed in the table of contents as required by the Division of Local Government Services, Department of Community Affairs, State of New Jersey are presented for purposes of additional analysis and are not a required part of the regulatory financial statements.

The supplemental information, schedules and data listed above and also listed in the table of contents are the responsibility of management and were derived from and relates directly to the underlying accounting and other records used to prepare the regulatory financial statements. Such information has been subjected to the auditing procedures applied in the audit of the regulatory financial statements and certain additional procedures, including comparing and reconciling such information directly to the underlying accounting and other records used to prepare the regulatory financial statements or to the regulatory financial statements themselves, and other additional procedures in accordance with auditing standards generally accepted in the United States of America. In our opinion, the supplemental information, schedules and data listed in the table of contents are fairly stated, in all material respects, in relation to the regulatory financial statements as a whole.

Other Reporting Required by Government Auditing Standards

In accordance with *Government Auditing Standards*, we have also issued our report dated October 14, 2020 on our consideration of the Borough of Roselle's internal control over financial reporting and on our tests of its compliance with certain provisions of laws, regulations, contracts, and grant agreements and other matters. The purpose of that report is to describe the scope of our testing of internal control over financial reporting and compliance and the results of that testing, and not to provide an opinion on internal control over financial reporting or on compliance. That report is an integral part of an audit performed in accordance with *Government Auditing Standards* in considering the Borough of Roselle's internal control over financial reporting and compliance.

CERTIFIED PUBLIC ACCOUNTANTS

REGISTERED MUNICIPAL ACCOUNTANT NO. 419

October 14, 2020

308 East Broad Street, Westfield, New Jersey 07090-2122

Telephone 908-789-9300 Fax 908-789-8535

E-mail info@scnco.com

INDEPENDENT AUDITOR'S REPORT ON INTERNAL CONTROL OVER FINANCIAL REPORTING AND ON COMPLIANCE AND OTHER MATTERS BASED ON AN AUDIT OF FINANCIAL STATEMENTS PERFORMED IN ACCORDANCE WITH GOVERNMENT AUDITING STANDARDS

The Honorable Mayor and Members of the Borough Council Borough of Roselle County of Union Roselle, New Jersey 07203

We have audited, in accordance with the auditing standards generally accepted in the United States of America, the audit requirements prescribed by the Division of Local Government Services, Department of Community Affairs, State of New Jersey and the standards applicable to financial audits contained in *Government Auditing Standards* issued by the Comptroller General of the United States, the regulatory financial statements of the various individual funds and the account group of the Borough of Roselle, as of and for the year ended December 31, 2019, and the related notes to the financial statements, which collectively comprise the Borough's regulatory financial statements, and have issued our report thereon dated October 14, 2020. Our report disclosed that, as described in Note 1 to the financial statements, the Borough of Roselle prepares its financial statements on a basis of accounting prescribed by the Division of Local Government Services, Department of Community Affairs, State of New Jersey, that demonstrates compliance with a modified accrual basis and the budget laws of the State of New Jersey, which is a comprehensive basis of accounting other than U.S. generally accepted accounting principles. In addition, the amounts that are required to be reported in the Statement of General Fixed Assets are not available.

Internal Control Over Financial Reporting

In planning and performing our audit of the regulatory financial statements, we considered the Borough's control over financial reporting (internal control) to determine the audit procedures that are appropriate in the circumstances for the purpose of expressing our opinions on the financial statements but not for the purpose of expressing an opinion on the effectiveness of the Borough's internal control. Accordingly, we do not express an opinion on the effectiveness of Borough's internal control.

SUPLEE, CLOONEY & COMPANY

A deficiency in internal control exists when the design or operation of a control does not allow management or employees, in the normal course of performing their assigned functions, to prevent, or detect and correct, misstatements on a timely basis. A material weakness is a deficiency, or a combination of deficiencies, in internal control, such that there is a reasonable possibility that a material misstatement of the Borough of Roselle's financial statements will not be prevented, or detected and corrected on a timely basis. A significant deficiency is a deficiency, or a combination of deficiencies, in internal control that is less severe than a material weakness, yet important enough to merit attention by those charged with governance.

Our consideration of internal control was for the limited purpose described in the first paragraph of this section and was not designed to identify all deficiencies in internal control that might be material weaknesses or significant deficiencies. Given these limitations, during our audit we did not identify any deficiencies in internal control that we consider to be material weaknesses. However, material weaknesses may exist that have not been identified. However, we noted other matters involving internal control that we have reported to the Borough of Roselle in the General Comments and Recommendations of this report.

Compliance and Other Matters

As part of obtaining reasonable assurance about whether the Borough's financial statements are free from material misstatement, we performed tests of its compliance with certain provisions of laws, regulations, contracts, and grant agreements, noncompliance with which could have a direct and material effect on the determination of financial statement amounts. However, providing an opinion on compliance with those provisions was not an objective of our audit, and accordingly, we do not express such an opinion. The results of our tests disclosed no instances of noncompliance or other matters that are required to be reported under *Government Auditing Standards*. However, there were other instances of noncompliance which we discussed in Part II, General Comments and Recommendations section of this audit report.


Purpose of This Report

The purpose of this report is solely to describe the scope of our testing of internal control and compliance and the results of that testing, and not to provide an opinion on the effectiveness of the Borough of Roselle's internal control or on compliance. This report is an integral part of an audit performed in accordance with *Government Auditing Standards* in considering the Borough of Roselle's internal control and compliance. Accordingly, this communication is not suitable for any other purpose.

CERTIFIED PUBLIC ACCOUNTANTS

REGISTERED MUNICIPAL ACCOUNTANT NO. 419

August 14, 2020



CURRENT FUND

BALANCE SHEETS - REGULATORY BASIS

	REF.	BALANCE DECEMBER 31, 2019		BALANCE DECEMBER 31, 2018
<u>ASSETS</u>				
Cash	A-4	\$ 27,798,015.46	\$	9,024,641.59
Change Fund	A-5	400.00		400.00
Due From State of New Jersey-Senior Citizens and				
Veterans Deductions	A-13	 11,320.00	_	320.00
		\$ 27,809,735.46	\$_	9,025,361.59
Receivable and Other Assets With Full Reserves:				
Delinquent Property Taxes Receivable	A-8	\$ 2,107,084.59	\$	2,415,110.21
Tax Title Liens Receivable	A-9	664,925.35		590,171.53
Property Acquired for Taxes-Assessed Valuation	A-10	2,180,332.00		2,180,332.00
Revenue Accounts Receivable	A-11	31,026.79		32,287.27
Interfunds Receivable	A-16	550,589.58		1,227,502.42
Prepaid Insurance	A-30	594,930.11		
Prepaid School Taxes	A-23	 188,672.00		
	Α	\$ 6,317,560.42	\$_	6,445,403.43
Deferred Charges:				
Overexpenditure of Appropriations	A-25	\$ 381,038.15	\$	137,530.83
Overexpenditure of Appropriation Reserves	A-25	 8,523.15		1,762.63
		\$ 389,561.30	\$	139,293.46
Grant Fund:				
Cash	A-4	\$ 197,639.01	\$	427,625.23
Due Current Fund	A-19	84,033.83		
Federal and State Grants Receivable	A-7	1,220,816.60		883,277.94
		\$ 1,502,489.44	\$	1,310,903.17
		\$ 36,019,346.62	\$_	16,920,961.65

CURRENT FUND

BALANCE SHEETS - REGULATORY BASIS

	REF.		BALANCE DECEMBER 31, 2019		BALANCE DECEMBER 31, 2018
LIABILITIES, RESERVES AND FUND BALANCE					
Liabilities:					
Appropriation Reserves	A-3:A-17	\$	1,890,272.19	\$	1,606,395.13
Encumbrances Payable	A-24		874,539.05		769,187.07
Prepaid Taxes	A-21		555,166.62		388,183.78
Tax Overpayments	A-6		4,673.32		335,553.52
Roselle Public Library Payable	A-15		17,601.54		3,783.66
Due State of New Jersey	A-27		248,717.95		248,717.95
Reserve for Tax Map and Revision					
and Recodification of Ordinances	A-12		159,362.50		159,362.50
Due State of New Jersey - Marriage Licenses	A-20		1,390.00		3,943.00
Due State of New Jersey - DCA Fees	A-28		5,390.00		10,253.00
School Taxes Payable	A-23				1,511,294.40
Interfunds Payable	A-16		18,541,239.23		
County Taxes Payable	A-22		112,078.05	_	41,812.20
		\$	22,410,430.45	\$	5,078,486.21
Reserve for Receivables and Other Assets	Α		6,317,560.42		6,445,403.43
Fund Balance	A-1		5,788,866.31	_	4,086,168.84
		\$	34,516,857.18	\$	15,610,058.48
Grant Fund:					
Due General Capital Fund	A-29	\$	60,000.00	\$	
Due Current Fund	A-19				27,961.53
Encumbrances Payable	A-26		26,779.53		22,808.40
Federal and State Grants Appropriated	A-14		1,237,569.50		1,094,886.65
Federal and State Grants Unappropriated	A-18		178,140.41	_	165,246.59
		\$	1,502,489.44	\$_	1,310,903.17
		\$_	36,019,346.62	\$_	16,920,961.65

CURRENT FUND

STATEMENTS OF OPERATIONS AND CHANGE IN FUND BALANCE - REGULATORY BASIS

	REF.	,	YEAR ENDED DECEMBER 31, 2019		YEAR ENDED DECEMBER 31, 2018
REVENUE AND OTHER INCOME Fund Balance Utilized Miscellaneous Revenue Anticipated Receipts from Delinquent Taxes Receipts from Current Taxes Non-Budget Revenue Other Credits to Income:	A-2 A-2 A-2 A-2 A-17	\$	2,375,000.00 6,860,360.24 2,406,613.82 63,306,016.68 272,375.76	\$	2,350,000.00 6,612,492.37 2,174,726.06 61,731,748.17 118,937.85
Unexpended Balance of Appropriation Reserves Tax Overpayments Canceled Excess Animal Control Fees Deferred School Taxes Interfunds Returned TOTAL INCOME	A-17 A-16	\$ 	1,494,221.92 1,701.20 676,912.84 77,393,202.46	<u> </u>	1,994,755.75 8,371.48 478,151.00 75,469,182.68
EXPENDITURES Budget Appropriations: Appropriations Within "CAPS":			, ,		, ,
Operations: Deferred Charges and Statutory Expenditures Excluded From "CAPS" Other Operations Capital Improvement Fund Municipal Debt Service County Taxes Due County for Added and Omitted Taxes Local District School Tax Refund Prior Year Revenue Interfunds Advanced Prepaid Insurance Prepaid School Taxes TOTAL EXPENDITURES Excess in Revenue Adjustments to Income Before Surplus:	A-3 A-3 A-3 A-3 A-22 A-22 A-23 A-4 A-30	\$ \$\$	29,941,453.45 4,165,223.16 4,300,882.75 100,000.00 2,318,107.11 7,293,540.90 112,078.05 24,630,195.00 51,460.61 594,930.11 188,672.00 73,696,543.14 3,696,659.32	\$ \$ \$	29,970,996.14 3,724,232.14 4,386,918.58 175,000.00 2,311,916.17 7,293,499.96 41,812.20 24,147,250.00 95,721.82 1,222,337.84 73,369,684.85 2,099,497.83
Expenditures Included Above Which are by Statute Deferred Charges to Budget of Succeeding Year Statutory Excess to Fund Balance		 \$	381,038.15 4,077,697.47	<u> </u>	137,530.83 2,237,028.66
Fund Balance Balance, January 1 Decreased by:	Α	\$ 	4,086,168.84 8,163,866.31	\$ 	4,199,140.18 6,436,168.84
Utilized as Anticipated Revenue Balance, December 31	A-1:A-2 A	 \$	2,375,000.00 5,788,866.31	 \$	2,350,000.00 4,086,168.84
, =		Ť===	2,: 20,000.01	· —	.,,

CURRENT FUND

STATEMENT OF REVENUES - REGULATORY BASIS YEAR ENDED DECEMBER 31, 2019

	REF.		ANTICIPATED BUDGET		SPECIAL N.J.S. 40A:4-87		REALIZED		EXCESS OR (DEFICIT)
Fund Balance Anticipated	A-1	\$_	2,375,000.00			\$_	2,375,000.00		
Miscellaneous Revenues:									
Licenses:									
Alcoholic Beverage	A-11	\$	12,000.00	\$		\$,	\$	(51.50)
Other	A-2		6,200.00				7,656.40		1,456.40
Fees and Permits	A-2		58,750.00				67,230.24		8,480.24
Fines and Costs:									
Municipal Court	A-11		392,500.00				381,980.96		(10,519.04)
Interest and Costs on Taxes	A-11		420,000.00				463,574.08		43,574.08
Parking Meters	A-11		21,000.00				26,455.43		5,455.43
Interest on Investments and Deposits	A-11		70,000.00				214,265.09		144,265.09
Suburban Cable Franchise Tax	A-11		238,000.00				231,655.53		(6,344.47)
Consolidated Municipal Property Tax Relief Act	A-11		203,759.00				203,759.00		
Energy Receipts Tax	A-11		2,238,222.00				2,238,222.00		
Uniform Construction Code Fees	A-2		900,000.00				744,664.51		(155,335.49)
Recreation Fees	A-2		16,000.00				42,960.20		26,960.20
Clean Communities	A-7				36,650.16		36,650.16		
Municipal Alliance	A-7		18,868.00				18,868.00		
Union County Recycling Enhancement	A-7				125,000.00		125,000.00		
Summer Food	A-7				69,278.22		69,278.22		
CDBG Year 44	A-7				32,250.00		32,250.00		
Union County Kids Recreation	A-7				46,000.00		46,000.00		
McDonalds Bulletproof Vest	A-7				3,348.00		3,348.00		
Alcohol Education Rehabilitation Fund	A-7				723.37		723.37		
SAMSHA	A-7		125,000.00		120.01		125,000.00		
Groundwork Elizabeth - Plant a Tree	A-7		123,000.00		500.00		500.00		
Safe and Secure Communities	A-7				60,000.00		60,000.00		
Cell Tower	A-11		30,000.00		00,000.00		62,762.83		32,762.83
	A-11 A-11								,
Uniform Fire Safety Act			26,000.00				32,272.94		6,272.94
Ambulance Revenue	A-11		300,000.00				369,312.65		69,312.65
Police Outside Overtime Billing	A-11		75,000.00				75,000.00		(45.000.00)
Sale of Municipal Assets	A-11		40,000.00				25,000.00		(15,000.00)
P.I.L.O.T.	A-2	_	494,715.94			-	1,144,022.13	_	649,306.19
	A-1	\$_	5,686,014.94	\$	373,749.75	\$_	6,860,360.24	\$	800,595.55
Receipts From Delinquent Taxes	A-1	\$_	1,910,000.00	\$		\$	2,406,613.82	\$_	496,613.82
Down and a Tour from Command a CAM Command a									
Property Tax for Support of Municipal Budget		_				_		_	
Local Tax for Municipal Purposes	A-2:A-8	\$	32,343,162.00	\$		\$	33,505,976.21	\$	1,162,814.21
Minimum Library Tax	A-2:A-8	_	464,226.52			_	464,226.52	_	
		\$	32,807,388.52	\$		\$	33,970,202.73	\$	1,162,814.21
		Ψ_		Ψ.		- Ψ_			
<u>Budget Totals</u>		\$	42,778,403.46	\$	373,749.75	\$	45,612,176.79	\$	2,460,023.58
Non-Budget Revenue	A-1:A-2	_					272,375.76	_	272,375.76
		\$_	42,778,403.46	\$	373,749.75	\$	45,884,552.55	\$_	3,106,149.09
	REF.		A-3		A-3				

CURRENT FUND

STATEMENT OF REVENUES - REGULATORY BASIS YEAR ENDED DECEMBER 31, 2019

REF.

ANALYSIS OF REALIZED REVENUE

Allocation of Current Tax Collections: Collection on a Cash Basis	A-1:A-8	\$	63,306,016.68
Allocated to: School and County Taxes		_	32,035,813.95
Support of Municipal Budget Appropriations		\$	31,270,202.73
Add: Appropriation for Reserve for Uncollected Taxes	A-3	_	2,700,000.00
Amount for Support of Municipal Budget Appropriations	A-2	\$_	33,970,202.73
Receipts From Delinquent Taxes:			
Delinquent Tax Collections	A-8	\$	2,304,569.16
Tax Title Liens	A-9	_	102,044.66
	A-2	_	2,406,613.82
Licenses-Other:			
Borough Clerk	A-11	\$	2,726.40
Police	A-11		388.00
Board of Health	A-11		315.00
Vital Statistics	A-11	_	4,227.00
	A-2	\$_	7,656.40
Fees and Permits - Other:			
Borough Clerk	A-11	\$	4,435.82
Police	A-11	Ψ	1,389.65
Fire	A-11		21,804.56
Board of Health	A-11		11,284.00
Vital Statistics	A-11		1,057.88
Public Works	A-11		17,053.33
Planning/Zoning	A-11		10,580.00
· ···········g·=-·····g		\$	67,605.24
Less: Refunds	A-4	·_	375.00
	A 2	•	67 000 04
	A-2	\$_	67,230.24
Construction Code Fees and Permits	A-11	\$	748,920.51
Less: Refunds	A-4	_	4,256.00
	A 2	•	744.004.54
	A-2	\$_	744,664.51
Recreation Fees	A-11	\$	43,260.20
Less: Refunds	A-4	_	300.00
	A-2	\$_	42,960.20
		_	
PILOT Revenue	A-11	\$	1,191,791.53
Less: Refunds	A-4	_	47,769.40
	A-2	\$_	1,144,022.13

CURRENT FUND

STATEMENT OF REVENUES - REGULATORY BASIS YEAR ENDED DECEMBER 31, 2019

REF.

ANALYSIS OF NON-BUDGET REVENUE

Miscellaneous Revenue Not Anticipated:			
Miscellaneous		\$	97,747.27
Insurance Refund			10,587.50
Reimbursement of Prior Year Costs			93,233.86
Restitution			54,307.13
PSE&G		_	16,500.00
		·	-
	A-2:A-4	\$	272,375.76

CURRENT FUND

STATEMENT OF EXPENDITURES - REGULATORY BASIS YEAR ENDED DECEMBER 31, 2019

OVEREXPENDED

UNEXPENDED BALANCE CANCELED

RESERVED

PAID OR CHARGED

APPROPRIATIONS
BUDGET AFTER
MODIFICATION

BUDGET

EXPENDED

	\$ \$ 9,492.46 34,676.04	31,518.64 1,872.77	98.68 13,542.49	41,406.44 32,228.65 61.881.02	350.00 866.45 390.55	3,193.83 3,172.33 999.84 1,138.25 400.00	9,553.16 158.44 23,431.92 500.14 506.50
	239,492.46 \$ 465,323.96	188,481.36 76,872.77	110,001.32 19,457.51	3,593.56 277,771.35 286.861.02	92,650.00 107,133.55 74,609.45	62,806.17 8,827.67 100,000.16 362,579.49 25,961.75 1,800.00	110,446.84 3,341.56 2,591,568.08 453,922.00 29,499.86 3,493.50
	230,000.00 \$ 500,000.00	220,000.00 75,000.00	110,100.00	45,000.00 310,000.00 225.000.00	93,000.00 108,000.00 75,000.00	66,000.00 12,000.00 101,000.00 250,000.00 27,100.00 2,200.00	3,500.00 2,615,000.00 420,000.00 30,000.00 4.000.00
	230,000.00 \$ 500,000.00	220,000.00 75,000.00	110,100.00 33,000.00	45,000.00 310,000.00 225,000.00	93,000.00 108,000.00 75,000.00	66,000.00 12,000.00 101,000.00 250,000.00 27,100.00 2,200.00	120,000.00 3,500.00 420,000.00 30,000.00 4,000.00
GENERAL GOVERNMENT General Administration:	Salaries and Wages Other Expenses	Municipal Clerk: Salaries and Wages Other Expenses	Mayor and Council: Salaries and Wages Other Expenses	Human Resources: Other Expenses Financial Administration (Treasury): Salaries and Wages Other Expenses	Annual Audit Tax Assessment Administration: Salaries and Wages Other Expenses	Nevenue Administration: Salaries and Wages Other Expenses Legal Services (Legal Department): Salaries and Wages Other Expenses Municipal Prosecutor: Salaries and Wages Other Expenses Engineering Services:	Other Expenses Hispanic/Latino Board: Other Expenses Public Buildings and Grounds (Public Works): Salaries and Wages Other Expenses Municipal Land Use Law (N.J.S. 44:55D-1): Planning Board: Salaries and Wages Other Expenses

CURRENT FUND

STATEMENT OF EXPENDITURES - REGULATORY BASIS YEAR ENDED DECEMBER 31, 2019

	מיוטאיוא	SHOLINGIA	EAFEINDED	שלו	OINEAF EINDED	
GENERAL GOVERNMENT (CONTINUED)	BUDGET	BUDGET AFTER MODIFICATION	PAID OR CHARGED	RESERVED	BALANCE CANCELED	OVEREXPENDED
Senior Advisory Board:						
Other Expenses	\$ 6,000.00	\$ 00.000,9	3,941.52 \$	2,058.48 \$		€
Board of Adjustment:						
Salaries and Wages	10,100.00	10,100.00	10,000.12	88.66		
Other Expenses	5,000.00	5,000.00	3,842.20	1,157.80		
Redevelopment Agency:	000		1	1000		
Other Expenses	100,000.00	100,000.00	52,792.35	47,207.65		
other Expenses	185.000.00	185.000.00	102.925.57	82.074.43		
Economic Development:						
Other Expenses	65,000.00	65,000.00	14,291.57	50,708.43		
PUBLIC SAFETY						
Fire Department:						
Salaries and Wages	3,600,000.00	3,600,000.00	3,475,751.51	124,248.49		
Other Expenses	235,000.00	235,000.00	228,664.32	6,335.68		
Police Department:						
Salaries and Wages	7,000,000.00	7,000,000.00	6,372,529.02	627,470.98		
Other Expenses	359,000.00	359,000.00	275,171.53	83,828.47		
Traffic Control-School Crossing Guards:						
Salaries and Wages	286,500.00	286,500.00	249,375.92	37,124.08		
Other Expenses	11,772.00	11,772.00	1,417.59	10,354.41		
Emergency Management Services:						
Other Expenses	27,000.00	27,000.00	13,138.60	13,861.40		
Code Enforcement:						
Salaries and Wages	275,000.00	275,000.00	236,374.29	38,625.71		
Other Expenses	40,000.00	40,000.00	36,201.36	3,798.64		
Maintenance of Vehicles:						
Other Expenses	240,000.00	240,000.00	242,337.90			2,337.90
Recycling:						
Other Expenses	90,000.00	00.000,06	90,621.11			621.11
Solid Waste Collection:						
Other Expenses	655,000.00	655,000.00	676,445.66			21,445.66
Snow Removal:						
Othor Exposuo	0000	25,000,00	22 605 62	101101		

The accompanying Notes to the Financial Statements are an integral part of this statement.

CURRENT FUND

STATEMENT OF EXPENDITURES - REGULATORY BASIS YEAR ENDED DECEMBER 31, 2019

	OVEREXPENDED					786.20																		67,785.42		23,501.80						
UNEXPENDED	BALANCE CANCELED		€																													
Q	RESERVED		9,865.67 \$	8,720.29			200.00			3,082.34	1,397.94		74,208.10	17,726.37		7,403.22	7,730.39		2,500.00		49.64	450.00					158,000.00				13.874.25	10,647.26
EXPENDED	PAID OR CHARGED		245,134.33 \$	121,279.71		69,286.20				65,917.66	3,602.06		196,791.90	142,273.63		285,096.78	20,269.61				30,000.36	450		6,402,785.42	518,000.00	08.680,089					351,125,75	14,352.74
SNO	BUDGET AFTER MODIFICATION		255,000.00 \$	130,000.00		68,500.00	200.00			00.000,69	5,000.00		271,000.00	160,000.00		292,500.00	28,000.00		2,500.00		30,050.00	00.006		6,335,000.00	518,000.00	665,588.00	158,000.00				365.000.00	25,000.00
APPROPRIATIONS	BUDGET N		255,000.00 \$	130,000.00		68,500.00	200.00			00.000,69	5,000.00		271,000.00	160,000.00		292,500.00	28,000.00		2,500.00		30,050.00	00.006		6,335,000.00	518,000.00	665,588.00	158,000.00				365,000,00	25,000.00
			ક્ક																													
		HEALTH AND WELFARE	Salaries and Wages	Other Expenses	Parking Enforcement:	Salaries and Wages	Other Expenses	RECREATION AND EDUCATION	Community Services (Communities Center):	Salaries and Wages	Other Expenses	Recreation (Parks and Playground):	Salaries and Wages	Other Expenses	Municipal Court:	Salaries and Wages	Other Expenses	Public Employees' Occupational Safety Health Act:	Other Expenses	Public Defender:	Salaries and Wages	Other Expenses	Insurance:	Group Insurance Plan for Employees	Workers' Compensation (Insurance Trust Fund)	Other Insurance Premiums	Health Benefit Waiver	UNIFORM CONSTRUCTION CODE-	APPROPRIATIONS OFFSET BY DEDICATED	Construction Code Official (Building Department).	Salaries and Wades	Other Expenses

CURRENT FUND

STATEMENT OF EXPENDITURES - REGULATORY BASIS YEAR ENDED DECEMBER 31, 2019

	OVEREXPENDED	8,536.98	375,643.45	4,829.18	5,394.70	381,038.15
UNEXPENDED	BALANCE CANCELED	₩				
ED	RESERVED	54,907.31 \$ 505.92 19,161.08 67,357.81 12,275.83 10,000.00 2,000.00 8,480.00	1,819,244.67	17,477.16	17,477.92	1,836,722.59
EXPENDED	PAID OR <u>CHARGED</u>	187,092.69 \$ 137,494.08 30,838.92 248,536.98 232,642.19 265,900.64 45,724.17	28,122,208.78	617,522.84 2,711,187.24 609,347.00 64,829.18 5,565.52 1,762.63	4,147,745.24	32,269,954.02
ATIONS	BUDGET AFTER MODIFICATION	242,000.00 \$ 138,000.00 50,000.00 240,000.00 300,000.00 235,000.00 58,000.00 10,000.00 2,000.00	29,565,810.00	635,000.00 2,711,188.00 609,347.00 60,000.00 5,000.00 1,762.63 137,530.83	4,159,828.46	33,725,638.46
APPROPRIATIONS	BUDGET	242,000.00 \$ 138,000.00 50,000.00 240,000.00 300,000.00 58,000.00 10,000.00 21,000.00	29,565,810.00	635,000.00 2,711,188.00 609,347.00 60,000.00 5,000.00 1,762.63 137,530.83	4,159,828.46	33,725,638.46
,		€	-	'	Į.	ı
		UNCLASSIFIED Gasoline Electricity Natural Gas and Heating Oil) Telephone and Telegraph Street Lighting Fire Hydrant Service Water Accumulated Leave Compensation Union County S.L.A.P. Municipal Services Act	TOTAL OPERATIONS (INCLUDING CONTINGENT) WITHIN "CAPS"	DEFERRED CHARGES AND STATUTORY EXPENDITURES MUNICIPAL Statutory Expenditures: Contribution to: Social Security System (O.A.S.I.) Police and Firemen's Retirement System of N.J. Public Employees Retirement System of N.J. State Unemployment Insurance Defined Contribution Retirement Program Deferred Charges: Overexpenditure of Appropriations	TOTAL DEFERRED CHARGES AND STATUTORY EXPENDITURES-MUNICIPAL WITHIN "CAPS"	TOTAL GENERAL APPROPRIATIONS WITHIN "CAPS"

CURRENT FUND

STATEMENT OF EXPENDITURES - REGULATORY BASIS <u>YEAR ENDED DECEMBER 31, 2019</u>

		APPROPRIATIONS	ATIONS	EXPENDED	ED	UNEXPENDED	
		BUDGET	BUDGET AFTER MODIFICATION	PAID OR CHARGED	RESERVED	BALANCE CANCELED	OVEREXPENDED
OPERATIONS EXCLUDED FROM "CAPS"							
Maintenance of Free Public Library Sewerage Disposal-Linden/Roselle Sewerage Authority	€9	464,230.00 \$ 2,958,318.00	464,230.00 \$ 2,958,318.00	464,230.00 \$ 2,913,992.00	\$ 44,326.00		↔
Folice Dispatcher/911. Salaries and Wages Other Expenses		350,000.00 6,000.00	350,000.00	344,981.48 1,794.92	5,018.52 4,205.08		
STATE AND FEDERAL PROGRAMS OFF-SET BY REVENUES Minicipal Alliance - County		18 868 00	78 868 00	18 868 OO			
Municipal Alliance - Local		4,717.00	4,717.00	4,717.00			
SAMSHA Grant		125,000.00	125,000.00	125,000.00			
Neighborhood Preservation Program (N.J.S.A. 40A:4-87 \$125,000.00)			125,000.00	125,000.00			
Union County Kids Recreation(N.J.S.A. 40A:4-87 \$46,000.00)			46,000.00	46,000.00			
Alcohol Education and Rehabilitation Fund (N.J.S.A. 40A:4-87 \$723.37)			723.37	723.37			
CDBG Year 45(N.J.S.A. 40A:4-87 \$32,250.00)			32,250.00	32,250.00			
NJDEP - Clean Communities Program (N.J.S.A. 40A:4-87 \$36,650.16)			36,650.16	36,650.16			
Groundwork Elizabeth - Plant a Tree (N.J.S.A. 40A:4-87 \$500.00)			200.00	200.00			
Summer Food Program (N.J.S.A. 40A:4-87 \$69,278.22)			69,278.22	69,278.22			
Body Armor Replacement Fund (N.J.S.A. 40A:4-87 \$3,348.00)			3,348.00	3,348.00			
Safe and Secure (N.J.S.A. 40A:4-87 \$60,000.00)			60,000.00	60,000.00			
TOTAL OPERATIONS EXCLUDED FROM "CAPS"		3,927,133.00	4,300,882.75	4,247,333.15	53,549.60		
CAPITAL IMPROVEMENTS - EXCLUDED FROM "CAPS"							
Capital Improvement Fund		100,000.00	100,000.00	100,000.00			
TOTAL CAPITAL IMPROVEMENT EXCLUDED FROM "CAPS"		100,000.00	100,000.00	100,000.00			

The accompanying Notes to the Financial Statements are an integral part of this statement.


CURRENT FUND

YEAR ENDED DECEMBER 31, 2019

			APPROPRIATIONS	SNOIL	EXPENDED	ED	UNEXPENDED	
MINICIDAL DERT SERVICE EVOLUDED EDOM "CADS"			BUDGET	BUDGET AFTER MODIFICATION	PAID OR <u>CHARGED</u>	RESERVED	BALANCE CANCELED	OVEREXPENDED
Payment of Bond Anticipal Payment of Bond Anticipation Notes Interest on Bonds Interest on Notes Loan Repayment for Principal and Interest NJEIT Loan		↔	605,000.00 \$ 580,000.00 320,000.00 705,000.00 10,632.00 105,000.00	605,000.00 \$ 580,000.00 320,000.00 705,000.00 10,632.00	605,000.00 \$ 580,000.00 318,090.00 700,696.24 10,631.95	↔	1,910.00 4,303.76 0.05 1,311.08	€
TOTAL MUNICIPAL DEBT SERVICE EXCLUDED FROM "CAPS"	= 1		2,325,632.00	2,325,632.00	2,318,107.11		7,524.89	
TOTAL GENERAL APPROPRIATIONS FOR MUNICIPAL PURPOSES EXCLUDED FROM "CAPS"			6,352,765.00	6,726,514.75	6,665,440.26	53,549.60	7,524.89	
SUB-TOTAL GENERAL APPROPRIATIONS RESERVE FOR UNCOLLECTED TAXES			40,078,403.46 2,700,000.00	40,452,153.21 2,700,000.00	38,935,394.28 2,700,000.00	1,890,272.19	7,524.89	381,038.15
TOTAL GENERAL APPROPRIATIONS		↔	42,778,403.46 \$	43,152,153.21 \$	41,635,394.28	1,890,272.19 \$	7,524.89	\$ 381,038.15
	REF.		A-2		A-1	A:A-1		
Budget Appropriation by 40A: 4-87	A-3 A-2		₩	42,778,403.46 373,749.75				
Reserve for Grants Deferred Charges Reserve for Uncollected Taxes Encumbrances Payable Cash Disbursements Less: Refunded	A-14 A-25 A-24 A-4 A-4		.	43,152,153.21	522,334.75 139,293.46 2,700,000.00 845,489.12 39,106,568.21 43,313,685.54 1,678,291.26 41,635,394.28			

The accompanying Notes to the Financial Statements are an integral part of this statement.


THIS PAGE INTENTIONALLY LEFT BLANK



TRUST FUND

BALANCE SHEETS - REGULATORY BASIS

	REF.		BALANCE DECEMBER 31, 2019		BALANCE DECEMBER 31, 2018
ASSETS					
Animal Control Fund: Cash	B-1	\$ \$	14,034.80 14,034.80	\$ \$	12,166.60 12,166.60
Other Trust Funds: Cash Due County of Union	B-1 B-10	\$ \$ \$	5,263,513.67 57,250.00 5,320,763.67 5,334,798.47	\$ \$ \$ \$	4,849,943.97 56,500.00 4,906,443.97 4,918,610.57
LIABILITIES, RESERVES AND FUND BALANCE					
Animal Control Fund:					
Due Current Fund	B-3	\$	8,806.40	\$	7,014.20
Due State of New Jersey	B-4		592.20		513.00
Reserve for Expenditures	B-5		4,636.20	_	4,639.40
		\$	14,034.80	\$	12,166.60
Other Trust Funds:	D.C	Φ.	74 007 00	Φ	00 400 47
Public Defender	B-6	\$	71,997.68	\$	63,109.17
Tax Sale Redemptions and Premiums State Unemployment Insurance	B-2 B-8		2,926,842.22 70,477.49		2,538,499.67 71,092.59
Payroll Deductions Payable	B-9		382,471.95		318,671.95
Community Development Block Grants	B-11		66,460.91		34,210.91
Special Law Enforcement	B-12		75,384.47		74,501.34
Miscellaneous Reserves	B-13		903,957.18		1,364,252.16
Due Current Fund	B-14		541,783.18		263,056.09
Due General Capital Fund	B-15		275,425.48		155,425.48
Parking Offense Adjudication Act Fund	B-7		5,963.11		23,624.61
		\$	5,320,763.67	\$	4,906,443.97
		\$	5,334,798.47	\$_	4,918,610.57



GENERAL CAPITAL FUND

BALANCE SHEETS - REGULATORY BASIS


	REF.	BALANCE DECEMBER 31, 2019		BALANCE DECEMBER 31, 2018
<u>ASSETS</u>				
Cash Grants Accounts Receivable Due Other Trust Fund Due Current Fund Due Grant Fund Deferred Charges to Future Taxation:	C-2:C-3 C-7 C-12 C-14 C-19	\$ 119,663.34 4,504,846.70 275,425.48 18,457,205.40 60,000.00	\$	483.81 5,867,354.45 155,425.48
Funded	C-4	22,599,192.08		13,596,053.59
Unfunded	C-5	 17,724,783.16	_	27,054,533.16
		\$ 63,741,116.16	\$_	46,673,850.49
LIABILITIES, RESERVES AND FUND BALANCE				
General Serial Bonds Green Acres Loan Payable Environmental Infrastructure Loan Payable Bond Anticipation Notes Due Current Fund Capital Improvement Fund Contracts Payable Reserve for Grants Receivable Reserve for Basketball Court Improvements Reserve for the Payment of Debt Reserve for Unidentified Receipts Improvement Authorizations: Funded Unfunded Fund Balance	C-11 C-9 C-17 C-13 C-14 C-6 C-10 C-7 C-15 C-18 C-16	\$ 21,540,000.00 33,333.35 1,025,858.73 34,768,236.00 120,434.69 1,233,976.14 351,003.05 42,500.00 123,862.37 2,490.44 237,636.12 3,601,088.31 660,696.96	\$	12,450,000.00 42,587.32 1,103,466.27 24,553,321.00 929,470.60 70,184.69 896,352.18 351,003.05 42,500.00 123,862.37 2,490.44 1,458,493.09 4,283,275.77 366,843.71
		\$ 63,741,116.16	\$	46,673,850.49

GENERAL CAPITAL FUND

STATEMENT OF FUND BALANCE - REGULATORY BASIS

	REF.	
Balance, December 31, 2018	С	\$ 366,843.71
Increased by: Premium on Bond Anticipation Notes Issued	C-2	 293,853.25
Balance, December 31, 2019	С	\$ 660,696.96


THIS PAGE INTENTIONALLY LEFT BLANK



PUBLIC ASSISTANCE TRUST FUND

BALANCE SHEETS - REGULATORY BASIS


	REF.	BALANCE DECEMBER 31, 2019	BALANCE DECEMBER 31, 2018
ASSETS			
Cash-P.A.T.F. I	E-1	\$13,800.34	\$13,800.34
		\$ 13,800.34	\$ 13,800.34
<u>LIABILITIES</u>			
Reserve for Public Assistance - P.A.T.F. I		\$13,800.34	\$ 13,800.34
		\$ 13,800.34	\$ 13,800.34



GENERAL FIXED ASSET ACCOUNT GROUP

BALANCE SHEET - REGULATORY BASIS-(UNAUDITED)

		BALANCE DECEMBER 31, 2019		BALANCE DECEMBER 31, 2018
FIXED ASSETS Land Buildings Machinery and Equipment	\$ 	12,212,200.00 6,404,400.00 12,182,520.02	\$	12,212,200.00 6,404,400.00 12,182,520.02
TOTAL FIXED ASSETS	\$	30,799,120.02	\$_	30,799,120.02
RESERVE Investments in General Fixed Assets	\$ <u></u>	30,799,120.02	\$	30,799,120.02



NOTES TO FINANCIAL STATEMENTS YEAR ENDED DECEMBER 31, 2019 AND 2018

NOTE 1: SUMMARY OF SIGNIFICANT ACCOUNTING POLICIES

A. Reporting Entity

The Borough of Roselle is an instrumentality of the State of New Jersey, established to function as a municipality. The Borough Council consists of elected officials and is responsible for the fiscal control of the Borough.

Except as noted below, the financial statements of the Borough of Roselle include every board, body, officer or commission supported and maintained wholly or in part by funds appropriated by the Borough of Roselle, as required by N.J.S.A. 40A:5-5. Accordingly, the financial statements of the Borough of Roselle do not include the operations of the municipal library or the board of education, inasmuch as their activities are administered by separate boards.

B. Description of Funds

The Governmental Accounting Standards Board (GASB) is the accepted standard-setting body for establishing governmental accounting and financial reporting principles. GASB codification establishes the presentation of basic financial statements into three fund types, the governmental, proprietary and fiduciary funds, as well as government-wide financial reporting that must be used by general purpose governmental units when reporting financial position and results of operations in accordance with U.S. Generally Accepted Accounting Principles (GAAP).

The accounting policies of the Borough of Roselle conform to the accounting principles applicable to municipalities which have been prescribed by the Division of Local Government Services, Department of Community Affairs, State of New Jersey. Such principles and practices are designed primarily for determining compliance with legal provisions and budgetary restrictions and as a means of reporting on the stewardship of public officials with respect to public funds. Under this method of accounting, the financial transactions and accounts of the Borough of Roselle are organized on the basis of funds and an account group which is different from the fund structure required by GAAP. A fund or account group is an accounting entity with a separate set of self-balancing accounts established to record the financial position and results of operation of a specific government activity. As required by the Division of Local Government Services the Borough accounts for its financial transactions through the following individual funds and account group:

NOTE 1: SUMMARY OF SIGNIFICANT ACCOUNTING POLICIES (CONTINUED)

B. Description of Funds (Continued)

<u>Current Fund</u> - resources and expenditures for governmental operations of a general nature, including federal and state grant funds

<u>Trust Fund</u> - receipts, custodianship and disbursement of funds in accordance with the purpose for which each reserve was created

<u>General Capital Fund</u> - receipts and disbursement of funds for the acquisition of general capital facilities, other than those acquired in the Current Fund

<u>Public Assistance Fund</u> - receipt and disbursement of funds that provide assistance to certain residents of the Borough pursuant to Title 44 of New Jersey statutes

<u>General Fixed Assets Account Group</u> - utilized to account for property, land, buildings and equipment that have been acquired by other governmental funds

C. Basis of Accounting

The accounting principles and practices prescribed for municipalities by the State of New Jersey differ in certain respects from generally accepted accounting principles applicable to local government units. The more significant accounting policies and differences in the State of New Jersey are as follows:

A modified accrual basis of accounting is followed with minor exceptions.

Revenues - are recorded when received in cash except for certain amounts which are due from other governmental units. Grants are realized as revenue when anticipated in the Borough's budget. Receivables for property taxes are recorded with offsetting reserves on the balance sheet of the Borough's Current Fund; accordingly, such amounts are not recorded as revenue until collected. Other amount that are due the Borough, which are susceptible to accrual, are also recorded as receivables with offsetting reserves and recorded as revenue when received. GAAP requires revenues to be recognized in the accounting period when they become susceptible to accrual, reduced by an allowance for doubtful accounts.

NOTE 1: SUMMARY OF SIGNIFICANT ACCOUNTING POLICIES (CONTINUED)

C. Basis of Accounting (Continued)

Expenditures - are recorded on the "budgetary" basis of accounting. General expenditures are recorded when an amount is encumbered for goods or services through the issuances of a purchase order in conjunction with the Encumbrance Accounting System. Outstanding encumbrances, at December 31, are reported as a cash liability in the financial statements and constitute part of the Borough's statutory Appropriation Reserve balance. Appropriation reserves covering unexpended appropriation balances are automatically created at December 31 of each year and recorded as liabilities, except for amounts which may be canceled by the governing body. Appropriation reserves are available, until lapsed at the close of the succeeding year, to meet specific claims, commitments or contracts incurred during the preceding fiscal year. Lapsed appropriation reserves are recorded as income. Appropriations for principal payments on outstanding general capital and utility bonds and notes are provided on the cash basis; interest on general capital indebtedness is on the cash basis, whereas interest on utility indebtedness is on the accrual basis.

<u>Encumbrances</u> - Contractual orders, at December 31, are reported as expenditures through the establishment of encumbrances payable. Under GAAP, encumbrances outstanding at year end are reported as reservations of fund balance because they do not constitute expenditures or liabilities.

<u>Foreclosed Property</u> - is recorded in the Current Fund at the assessed valuation when such property was acquired and is fully reserved. GAAP requires such property to be recorded in the General Fixed Assets Account Group at its market value.

<u>Sale of Municipal Assets</u> - The proceeds from the sale of municipal assets can be held in a reserve until anticipated as revenue in a future budget. GAAP requires such proceeds to be recorded as revenue in the year of sale.

<u>Interfunds</u> - Interfund receivables in the Current Fund are recorded with offsetting reserves which are created by charges to operations. Income is recognized in the year the receivables are liquidated. Interfund receivables in the other funds are not offset by reserves. GAAP does not require the establishment of an offsetting reserve.

NOTE 1: SUMMARY OF SIGNIFICANT ACCOUNTING POLICIES (CONTINUED)

C. Basis of Accounting (Continued)

General Fixed Assets - N.J.A.C. 5:30-5.6, Accounting for Governmental Fixed Assets, as promulgated by the Division of Local Government Services, which differs in certain respects from generally accepted accounting principles, requires the inclusion of a statement of general fixed assets of the Borough as part of its basic financial statements. General fixed assets are defined as non-expendable personal and real property having a physical existence, a useful life of more than one year and an acquisition cost of \$5,000.00 or more per unit. Public domain ("infrastructure") general fixed assets consisting of certain improvements other than buildings, such as roads, bridges, curbs and gutters, streets and sidewalks and drainage systems are not capitalized. General fixed assets that have been acquired and are utilized in a governmental fund operation are accounted for in the General Fixed Asset Account Group rather than in a governmental fund. No depreciation has been provided on general fixed assets or reported in the financial statements.

The Borough has developed a fixed assets accounting and reporting system based on an inspection and valuation prepared by an independent appraisal. The detail amount of the general fixed assets are currently unavailable.

<u>Inventories of Supplies</u> - The costs of inventories of supplies for all funds are recorded as expenditures at the time individual items are purchased. The costs of inventories are not included on the various balance sheets. GAAP requires the cost of inventories to be reported as a current asset and equally offset by a fund balance reserve.

Accounting and Financial Reporting for Pensions - The Governmental Accounting Standards Board (GASB) approved Statement No. 68 Accounting and financial reporting for pensions administered by state and local government employers. This Statement improves accounting and financial reporting by state and local governments for pensions. It also improves information provided by state and local government employers about financial support for pensions that is provided by other entities. This Statement results from a comprehensive review of the effectiveness of existing standards of accounting and financial reporting for pensions with regard to providing decision useful information, supporting assessments of accountability and interperiod equity, and creating additional transparency.

Statement 68 requires a state or local government employer (or nonemployer contributing entity in a special funding situation) to recognize a net pension liability measured as of a date (the measurement date) no earlier than the end of its prior fiscal year.

Under GAAP, municipalities are required to recognize the pension liability in Statements of Revenues, Expenses, Changes in Net Position (balance sheets) and Notes to the Financial Statements in accordance with GASB 68. The liability required to be displayed by GASB 68 is displayed as a separate line item in the Unrestricted Net Position area of the balance sheet.

NOTE 1: SUMMARY OF SIGNIFICANT ACCOUNTING POLICIES

C. Basis of Accounting (Continued)

Accounting and Financial Reporting for Pensions (Continued) - New Jersey's municipalities and counties do not follow GAAP accounting principles and, as such, do not follow GASB requirements with respect to recording the net pension liability as a liability on their balance sheets. However, N.J.A.C. 5:30 6.1(c)(2) requires municipalities to disclose GASB 68 information in the Notes to the Financial Statements. The disclosure must meet the requirements of GASB 68.

Accounting and Financial Reporting for Postemployment Benefits Other Than Pensions (OPEB)

The Governmental Accounting Standards Board (GASB) has issued Statement no. 75, "Accounting and Financial Reporting for Postemployment Benefits Other Than Pensions". This statement establishes standards for measuring and recognizing liabilities, deferred outflows and inflows of resources, and expenses for postemployment benefits other than pensions. It also requires the State of New Jersey to calculate and allocate to each participating member, for note disclosure purposes only, the OPEB net liability of New Jersey Health Benefits Local Government Retiree Plan (the Plan). The statement does not alter the amount of funds that must be budgeted for OPEB payment under existing state law.

Under GAAP, municipalities are required to recognize the OPEB liability in Statements of Revenues, Expenses, Changes in Net Position (balance sheets) and Notes to the Financial Statements in accordance with GASB 75. The liability required to be displayed by GASB 75 is displayed as a separate line item in the Unrestricted Net Position area of the balance sheet.

New Jersey's municipalities and counties do not follow GAAP accounting principles and, as such, do not follow GASB requirements with respect to recording the OPEB liability as a liability on their balance sheets. However, N.J.A.C. 5:30 6.1(c) (2) requires municipalities to disclose GASB 75 information in the Notes to the Financial Statements. The disclosure must meet the requirements of GASB 75.

D. Basic Financial Statements

The GASB codification also defines the financial statements of a governmental unit to be presented in the general purpose financial statements to be in accordance with GAAP. The Borough presents the financial statements listed in the table of contents of the "Requirements of Audit and Accounting Revision of 1987" as prescribed by the Division of Local Government Services, Department of Community Affairs, State of New Jersey and which differ from financial statements required by GAAP.

NOTE 2: CASH AND CASH EQUIVALENTS

The Borough considers petty cash, change funds, cash in banks, and certificates of deposit as cash and cash equivalents.

A. Deposits

New Jersey statutes permit the deposit of public funds in institutions which are located in New Jersey and which meet the requirements of the Governmental Unit Deposit Protection Act (GUDPA) or the State of New Jersey Cash Management Fund. GUDPA requires a bank that accepts public funds to be a public depository. A public depository is defined as a state bank, a national bank, or a savings bank, which is located in the State of New Jersey, the deposits of which are insured by the Federal Deposit Insurance Corporation.

The statutes also require public depositories to maintain collateral for deposits of public funds that exceed certain insurance limits. All collateral must be deposited with the Federal Reserve Bank or a banking institution that is a member of the Federal Reserve System and has capital funds of not less than \$25,000,000.00.

The Borough of Roselle had the following cash and cash equivalents at December 31, 2019:

	Bank				Reconciled
Fund Type	<u>Balance</u>	<u>Additions</u>		<u>Deletions</u>	<u>Balance</u>
Current Fund	\$ 29,747,721.80	\$ 412,379.41	\$	2,362,085.75	\$ 27,798,015.46
Federal and State Grant Fund	246,950.11	2,111.12		51,422.22	197,639.01
Animal Control Trust Fund	14,020.20	20.00		5.40	14,034.80
Other Trust Fund	5,734,928.94	157,743.10		629,158.37	5,263,513.67
General Capital Fund	417,708.23			298,044.89	119,663.34
Public Assistance Fund	13,800.34		-		13,800.34
	\$ 36,175,129.62	\$ 572,253.63	\$	3,340,716.63	\$ 33,406,666.62
			-		

<u>Custodial Credit Risk - Deposits</u> - Custodial credit risk is the risk that in the event of a bank failure, the deposits may not be returned. The Borough does not have a specific deposit policy for custodial credit risk other than those policies that adhere to the requirements of statute. As of December 31, 2019, based upon the coverage provided by FDIC and NJ GUDPA, no amount of the bank balance was exposed to custodial credit risk. Of the cash on balance in the bank \$35,925,129.62 was covered by Federal Depository Insurance and \$250,000.00 was covered by NJ GUDPA.

NOTE 2: CASH AND CASH EQUIVALENTS (CONTINUED)

B. Investments

The purchase of investments by the Borough is strictly limited by the express authority of the New Jersey Local Fiscal Affairs Law, N.J.S.A. 40A:5-15.1. Permitted investments include any of the following type of securities:

- 1. Bonds or other obligations of the United States of America or obligations guaranteed by the United States of America;
- 2. Government money market mutual funds which are purchased from an investment company or investment trust which is registered with the Securities and Exchange Commission under the "Investment Company Act of 1940," 15 U.S.C. 80a-1 et seq., and operated in accordance with 17 C.F.R. § 270.2a-7 and which portfolio is limited to U.S. Government securities that meet the definition of an eligible security pursuant to 17 C.F.R. § 270.2a-7 and repurchase agreements that are collateralized by such U.S. Government securities in which direct investment may be made pursuant to paragraphs (1) and (3) of N.J.S.A. 5-15.1. These funds are also required to be rated by a nationally recognized statistical rating organization.
- 3. Any obligation that a federal agency or a federal instrumentality has issued in accordance with an act of Congress, which security has a maturity date not greater than 397 days from the date of purchase, provided that such obligation bears a fixed rate of interest not dependent on any index or other external factor;
- 4. Bonds or other obligations of the Local Unit or bonds or other obligations of school districts of which the Local Unit is a part or within which the school district is located.
- Bonds or other obligations, having a maturity date not more than 397 days from date of purchase, approved by the Division of Local Government Services of the Department of Community Affairs for investment by Local Units;

NOTE 2: CASH AND CASH EQUIVALENTS (CONTINUED)

B. Investments (Continued)

- 6. Local government investment pools that are fully invested in U.S. Government securities that meet the definition of eligible security pursuant to 17 C.F.R. § 270a-7 and repurchase agreements that are collateralized by such U.S. Government securities in which direct investment may be made pursuant to paragraphs (1) and (3) of N.J.S.A. 5-15.1. This type of investment is also required to be rated in the highest category by a nationally recognized statistical rating organization.
- 7. Deposits with the State of New Jersey Cash Management Fund established pursuant to section 1 of P.L. 1977, c.281 (C.52:18A-90.4): or
- 8. Agreements for the repurchase of fully collateralized securities if:
 - a. the underlying securities are permitted investments pursuant to paragraphs (1) and (3) of this subsection;
 - b. the custody of collateral is transferred to a third party;
 - c. the maturity of the agreement is not more than 30 days;
 - d. the underlying securities are purchased through a public depository as defined in section 1 P.L. 1970, c.236 (C.17:19-41); and
 - e. a master repurchase agreement providing for the custody and security of collateral is executed.

The Borough of Roselle's investment activities during the year were in accordance with the above New Jersey Statute.

NOTE 3: MUNICIPAL DEBT

The Local Bond Law, Chapter 40A:2, governs the issuance of bonds to finance general municipal capital expenditures. All bonds are retired in annual installments within the statutory period of usefulness. All bonds issued by the Borough are general obligation bonds, backed by the full faith and credit of the Borough. Bond Anticipation Notes, which are issued to temporarily finance capital projects, shall mature and be paid off within ten years or financed by the issuance of bonds.

SUMMARY OF MUNICIPAL DEBT (EXCLUDING CURRENT OPERATING DEBT AND TYPE II SCHOOL DEBT)

	DECEMBER 31, 2019	DECEMBER 31, 2018	DECEMBER 31, 2017
Issued:			
General:			
Bonds, Notes and Loans	\$ 57,367,428.08	\$ 38,149,374.59	\$ 35,922,346.59
Less Funds Temporarily Held to			
Pay Bonds and Notes	18,393,824.84	1,253,192.65	786,514.40
Reserve for Debt Service	123,862.37	123,862.37	123,862.37
ERIP Bonds			15,000.00
Net Debt Issued	\$ 38,849,740.87	\$ 36,772,319.57	\$ 34,996,969.82
Authorized But Not Issued			
General:			
Bonds and Notes	\$ 1,350,372.00	\$ 3,754,404.81	\$ 3,645,961.75
Net Bonds and Notes Issued and			
and Authorized But Not Issued	\$ 40,200,112.87	\$ 40,526,724.38	\$ 38,642,931.57

SUMMARY OF STATUTORY DEBT CONDITION (ANNUAL DEBT STATEMENT AS OF DECEMBER 31, 2019)

The summarized statement of debt condition which follows is prepared in accordance with the required method of setting up the Annual Debt Statement and indicates a statutory net debt of 2.79%.

		GROSS DEBT		<u>DEDUCTIONS</u>		NET DEBT
General Debt	\$_	58,717,800.08	\$_	18,517,687.21	\$_	\$40,200,112.87
	\$	\$58,717,800.08	\$	\$18,517,687.21	\$	\$40,200,112.87

NET DEBT \$40,200,112.87 DIVIDED BY EQUALIZED VALUATION BASIS PER N.J.S.A. 40A:2-2, \$1,438,643,948.33 EQUALS 2.79%.

BORROWING POWER UNDER N.J.S. 40A:2-6 AS AMENDED

*Equalized Valuation Basis is the average of the equalized valuation of real estate, including improvements and the assessed valuation of Class II Railroad Property of the Borough of Roselle for the last three (3) preceding years.

Equalized Valuation Basis* - December 31, 2019	\$1,438,643,948.33
3-1/2 of Equalized Valuation Basis	50,352,538.19
Net Debt	40,200,112.87
Remaining Borrowing Power	\$10,152,425.32

LONG TERM DEBT

General Serial Bonds: ISSUE	OUTSTANDING BALANCE DECEMBER 31, 2019
\$4,676,000.00 in 2017 General Improvement Bonds, due in annual remaining installments ranging between \$175,000.00 and \$350,000.00 through February 2032 at various interest rates.	\$4,326,000.00
\$8,499,000.00 in 2016 General Improvement Bonds, due in annual remaining installments ranging between \$430,000.00 and \$550,000.00 through May 2034 at various interest rates.	7,519,000.00
\$9,695,000.00 in 2019 General Improvement Bonds, due in annual remaining installments ranging between \$340,000.00 and \$680,000.00 through November 2036 at various interest rates.	9,695,000.00
	\$21,540,000.00

LONG TERM DEBT

Environmental Infrastructure Loans:

Environmental infrastructure Loans:	
	OUTSTANDING BALANCE DECEMBER
<u>ISSUE</u>	<u>31, 2019</u>
Infrastructure Loan due in annual remaining installments of \$35,000.00 to \$55,000.00 through 2031 at various interest rates	
203 Fat various interest rates	\$545,000.00
\$795,341.00 Infrastructure Loan due in annual remaining installments of \$12,175.79 to	
\$42,607.54 through 2031 at 0% interest rate	480,858.73
	\$1,025,858.73
New Jersey Green Acres Loans:	
	OUTSTANDING
	BALANCE
ICCLIE	DECEMBER
<u>ISSUE</u> \$50,000.00 Green Acres Loan due in annual	<u>31, 2019</u>
remaining installments of \$2,564.10 through 2032	
at 0% interest rate	\$33,333.35

SCHEDULE OF ANNUAL DEBT SERVICE FOR PRINCIPAL AND INTEREST FOR BONDED DEBT ISSUED AND OUTSTANDING AS OF DECEMBER 31, 2019

\$33,333.35

CALENDAR	-	GENERA	AL C	CAPITAL		
<u>YEAR</u>		PRINCIPAL		<u>INTEREST</u>		<u>TOTAL</u>
2020	\$	1,070,000.00	\$	573,563.27	\$	1,643,563.27
2021		1,086,000.00		555,023.76		1,641,023.76
2022		1,265,000.00		531,613.76		1,796,613.76
2023		1,295,000.00		502,963.76		1,797,963.76
2024		1,325,000.00		473,688.76		1,798,688.76
2025-2029		7,090,000.00		1,731,193.80		8,821,193.80
2030-2034		7,049,000.00		672,665.02		7,721,665.02
2035-2036		1,360,000.00		52,699.87	-	1,412,699.87
	\$	\$21,540,000.00	\$	\$5,093,412.00	\$	\$26,633,412.00

SCHEDULE OF ANNUAL DEBT SERVICE FOR PRINCIPAL AND INTEREST FOR NEW JERSEY ENVIRONMENTAL INFRASTRUCTURE LOAN ISSUED AND OUTSTANDING AS OF DECEMBER 31, 2019

CALENDAR			
<u>YEAR</u>	<u>PRINCIPAL</u>	<u>INTEREST</u>	<u>TOTAL</u>
2020	\$ 77,607.54	\$ 24,610.00	\$ 102,217.54
2021	77,607.54	22,860.00	100,467.54
2022	82,607.54	21,110.00	103,717.54
2023	82,607.54	19,110.00	101,717.54
2024	87,607.54	17,110.00	104,717.54
2025-2029	453,037.70	54,050.00	507,087.70
2030-2031	164,783.33	9,835.00	174,618.33
	\$ 1,025,858.73	\$ 168,685.00	\$ 1,194,543.73

SCHEDULE OF ANNUAL DEBT SERVICE FOR PRINCIPAL AND INTEREST FOR GREEN TRUST LOAN ISSUED AND OUTSTANDING AS OF DECEMBER 31, 2019

CALENDAR			
<u>YEAR</u>		<u>PRINCIPAL</u>	<u>TOTAL</u>
2020	\$	2,564.10	2,564.10
2021		2,564.10	2,564.10
2022		2,564.10	2,564.10
2023		2,564.10	2,564.10
2024		2,564.10	2,564.10
2025-2029		12,820.50	12,820.50
2030-2032	-	7,692.35	7,692.35
	\$	33,333.35	33,333.35
	· -	·	<u> </u>

SHORT TERM DEBT

BOND ANTICIPATION NOTES

	Interest	Issue and	
	<u>Rate</u>	Maturity Dates	<u>Amount</u>
General Capital	2.250%	2/21/19 to 1/15/20	\$9,340,273.00
General Capital	1.320%	9/4/19 to 1/15/20	9,590,933.00
General Capital	2.000%	11/19/2019 to 11/18/20	15,837,030.00

\$34,768,236.00

NOTE 4: FUND BALANCES APPROPRIATED

Fund balance, at December 31, 2019, which was appropriated and included as anticipated revenue in its own respective fund for the year ending December 31, 2020 was as follows:

Current Fund \$2,675,000.00

NOTE 5: PROPERTY TAXES

Property Taxes attach as an enforceable lien on property as of January 1. Taxes are levied based on the final adoption of the current year municipal budget, and payable in four installments on February 1, May 1, August 1 and November 1. The Borough bills and collects its own property taxes and also the taxes for the County and the Local School District. The collections and remittance of county and school taxes are accounted for in the current Fund. Borough property tax revenues are recognized when collected in cash and any receivables are recorded with offsetting reserves on the balance sheet of the Borough's Current Fund.

<u>Taxes Collected in Advance</u> - Taxes collected in advance and recorded as cash liabilities in the financial statements are as follows:

	BALANCE		BALANCE		
	DECEMBER 31,	DECEMBER 31,			
	<u>2019</u>		<u>2018</u>		
Prepaid Taxes	\$ 555,166.62	\$	388,183.78		

NOTE 6: PENSION PLANS

Plan Descriptions

Substantially all eligible employees participate in the Public Employees' Retirement System (PERS), or the Police, Firemen's Retirement System (PFRS) or the Defined Contribution Retirement System (DCRP), which have been established by state statute and are administered by the New Jersey Division of Pensions and Benefits. The Division issues a publicly available financial report that includes the financial statements and required supplementary information for the Public Employees Retirement System, Police and Firemen's Retirement System and Consolidated Police and Firemen's Pension Fund. These reports may be obtained by writing to the Division of Pensions and Benefits, P.O. Box 295, Trenton, New Jersey, 08625 or are available online at www.nj.gov/treasury/pensions/annrprts.shtml.

<u>Public Employees' Retirement System (PERS)</u> - The Public Employees' Retirement System (PERS) was established as of January 1, 1955, under the provisions of N.J.S.A. 43:15A, to provide retirement, death, disability and medical benefits to certain qualified members. The PERS is a cost-sharing multiple employer plan. Membership is mandatory for substantially, all full-time employees of the State of New Jersey or any county, municipality, school district or public agency, provided the employee is not required to be a member of another state-administered retirement system or other state pension fund or local jurisdiction's pension fund.

<u>Police and Firemen's Retirement System (PFRS)</u> - The Police and Firemen's Retirement System (PFRS) was established as of July 1, 1944, under the provisions of N.J.S.A. 43:16A. to provide retirement, death, and disability benefits to its members. The PFRS is a cost-sharing multiple-employer plan. Membership is mandatory for substantially, all full-time county and municipal police or firemen or officer employees with police powers appointed after June 30, 1944.

<u>Defined Contribution Retirement Program (DCRP)</u> - The Defined Contribution Retirement Program (DCRP) was established July 1, 2007, under the provisions of Chapter 92, P.L. 2007 and Chapter 103, P.L 2007, and was expanded under the provisions of Chapter 89, P.L. 2009. The DCRP provides eligible employees and their beneficiaries with a tax-sheltered, defined contribution retirement benefit, along with life insurance coverage and disability coverage.

Vesting and Benefit Provisions

The vesting and benefit provisions for PERS are set by N.J.S.A. 43:15A and 43:36. All benefits vest after ten years of service, except for medical benefits, which vest after 25 years of service. Members may seek early retirement after achieving 25 years of service credit or they may elect deferred retirement after achieving ten years of service credit, in which case, benefits would begin the first day of the month after the member attains normal retirement age.

NOTE 6: PENSION PLANS

Vesting and Benefit Provisions (Continued)

The vesting and benefit provisions for PFRS are set by N.J.S.A. 43:16A and 43:36. All benefits vest after ten years of service, except for disability benefits, which vest after four years of service. Retirement benefits for age and service are available at age 55. Members may seek special retirement after achieving 25 years of creditable service or they may elect deferred retirement after achieving ten years of service.

Newly elected or appointed officials that have an existing DCRP account, or are a member of another State-administered retirement system are immediately vested in the DCRP. For newly elected or appointed officials that do not qualify for immediate vesting in the DCRP, employee and employer contributions are held during the initial year of membership. Upon commencing the second year of DCRP membership, the member is fully vested. However, if a member is not eligible to continue in the DCRP for a second year of membership, the member may apply for a refund of the employee contributions from the DCRP, while the employer contributions will revert back to the employer. Employees are required to contribute 5.5% of their base salary and employers contribute 3.0%.

Funding Policy

The contribution policy for PERS is set by N.J.S.A. 43:15A and requires contributions by active members and contributing employers. State legislation has modified the amount that is contributed by the State. The State's pension contribution is based on an actuarially determined amount, which includes the employer portion of the normal cost and an amortization of the unfunded accrued liability. Funding for noncontributory group life insurance benefits is based on actual claims paid. For fiscal year 2019, the State's pension contribution was less than the actuarial determined amount. The local employers' contribution amounts are based on an actuarially determined rate, which includes the normal cost and unfunded accrued liability. During 2019, PERS provides for employee contributions of 7.50% of employees' base salary.

The contribution policy for PFRS is set by N.J.S.A. 43:16A and requires contributions by active members and contributing employers. State legislation has modified the amount that is contributed by the State. The State's contribution amount is based on an actuarially determined rate, which includes the normal cost and unfunded accrued liability. The local employers' contribution amounts are based on an actuarially determined rate, which includes the normal cost and unfunded accrued liability. For the fiscal year 2018, the State contributed an amount less than the actuarially determined amount. During 2019, PFRS provides for employee contributions of 10.00% of employees' base salary.

Certain portions of the costs are contributed by the employees. The Borough's share of pension costs, which is based upon the annual billings received from the State, amounted to \$3,320,534.24 for 2019, \$3,015,143.19 for 2018 and \$2,583,586.14 for 2017.

Certain Borough employees are also covered by Federal Insurance Contribution Act.

<u>Accounting and Financial Reporting for Pensions – GASB 68</u>

The Governmental Accounting Standards Board (GASB) has issued Statement No. 68 "Accounting and Financial Reporting for Public Employees Pensions" which requires the State of New Jersey to calculate and allocate, for note disclosure purposes only, the unfunded net pension liability of Public Employees Retirement System (PERS) and the Police and Firemen's Retirement System (PFRS) of the participating municipality as of December 31, 2019. The statement does not alter the amounts of funds that must be budgeted for pension payments under existing state law.

Under accounting principles and practices prescribed by the Division of Local Government Services, Department of Community Affairs, State of New Jersey, any unfunded net pension liability of the municipality, allocated by the State of New Jersey, is not required to be reported in the financial statements as presented and any pension contributions required to be paid are raised in that year's budget and no liability is accrued at December 31, 2019.

Public Employees Retirement System (PERS)

At June 30, 2019, the State reported a net pension liability of \$10,372,916 for the Borough 's proportionate share of the total net pension liability. The total pension liability for the June 30, 2019 measurement date was determined by an actuarial valuation as of July 1, 2018, which was rolled forward to June 30, 2019. The Borough's proportion of the net pension liability was based on a projection of the Borough's long-term share of contributions to the pension plan relative to the projected contributions of all participating employers, actuarially determined. At June 30, 2019, the Borough's proportion was 0.0575681989 percent, which was an increase of 0.0014203189 percent from its proportion measured as of June 30, 2018.

For the year ended June 30, 2019, the State recognized an actuarially determined pension expense of \$668,972.00 for the Borough 's proportionate share of the total pension expense. The pension expense recognized in the Borough's financial statements based on the April 1, 2019 billing was \$558,490.00.

Accounting and Financial Reporting for Pensions - GASB 68 (Continued)

Public Employees Retirement System (PERS) (Continued)

At June 30, 2019, the State reported deferred outflows of resources and deferred inflows of resources related to PERS from the following sources:

	Deferred Outflow of <u>Resources</u>			Deferred Inflow of <u>Resources</u>
Differences between expected and actual experience	\$	186,180.00	\$	45,823.00
Changes of assumptions		1,035,774.00		3,600,406.00
Net difference between projected and actual earnings on pension plan investments				163,741.00
Changes in proportion and differences between Borough contributions and proportionate share of contributions		1,034,341.00	-	110,874.00
	\$	2,256,295.00	\$	3,920,844.00

Other local amounts reported by the State as the Borough's proportionate share of deferred outflows of resources and deferred inflows of resources related to pensions will be recognized in the State's actuarially calculated pension expense as follows:

Year Ended June 30,	<u>Amount</u>
2020 2021	(\$114,828.60) (786,951.60)
2022 2023	(682,929.60) (222,700.60)
2024	142,861.40
	(\$1,664,549.00)

Accounting and Financial Reporting for Pensions - GASB 68 (Continued)

Public Employees Retirement System (PERS) (Continued)

Actuarial Assumptions

The total pension liability for the June 30, 2019 measurement date was determined by an actuarial valuation as of July 1, 2018, which rolled forward to June 30, 2019. These actuarial valuations used the following assumptions:

	June 30, 2019	June 30, 2018
Inflation	2.75%	2.25%
Salary Increases Through 2026 Thereafter	2.00-6.00% 3.00-7.00% Based on Years of Service	1.65-4.15% 2.65-5.15% Based on Age
Investment Rate of Return	7.00%	7.00%

Pre-retirement mortality rates were based on the Pub-2010 General Below-Median Income Employee mortality table with an 82.2% adjustment for males and 101.4% adjustment for females, and with future improvement from the base year of 2010 on a generational basis. Post-retirement mortality rates were based on the Pub-2010 General Below-Median Income Healthy Retiree mortality table with a 91.4% adjustment for males and 99.7% adjustment for females, and with future improvement from the base year of 2010 on a generational basis. Disability retirement rates used to value disabled retirees were based on the Pub-2010 Non-Safety Disabled Retiree mortality table with a 127.7% adjustment for males and 117.2% adjustment for females, and with future improvement from the base year of 2010 on a generational basis. Mortality improvement is based on Scale MP-2019.

The actuarial assumptions used in the July 1, 2018 valuation were based on the results of an actuarial experience study for the period July 1, 2014 to June 30, 2018.

Accounting and Financial Reporting for Pensions - GASB 68 (Continued)

Public Employees Retirement System (PERS) (Continued)

Long-Term Rate of Return

In accordance with State statute, the long-term expected rate of return on plan investments (7.00% at both June 30, 2019 and June 30, 2018) is determined by the State Treasurer, after consultation with the Directors of the Division of Investment and Division of Pensions and Benefits, the board of trustees and the actuaries. The long-term expected rate of return was determined using a building block method in which best-estimate ranges of expected future real rates of return (expected returns, net of pension plan investment expense and inflation) are developed for each major asset class. These ranges are combined to produce the long-term expected rate of return by weighting the expected future real rates of return by the target asset allocation percentage and by adding expected inflation. Best estimates of arithmetic rates of return for each major asset class included in PERS's target asset allocation as of June 30, 2019 are summarized in the following table:

	Long-Term
Target	Expected Real
<u>Allocation</u>	Rate of Return
3.00%	4.67%
5.00%	2.00%
5.00%	2.68%
10.00%	4.25%
2.00%	5.37%
6.00%	7.92%
2.50%	9.31%
7.50%	8.33%
28.00%	8.26%
12.50%	9.00%
6.50%	11.37%
12.00%	10.85%
	Allocation 3.00% 5.00% 5.00% 10.00% 2.00% 6.00% 2.50% 7.50% 28.00% 12.50% 6.50%

Discount Rate

The discount rate used to measure the total pension liability was 6.28% and 5.66% as of June 30, 2019 and June 30, 2018, respectively. These single blended discount rates were based on the long-term expected rate of return on pension plan investments of 7.00% for both June 30 2019 and June 30, 2018 and a municipal bond rate of 3.50% and 3.87% for June 30, 2019 and June 30, 2018 respectively based on the Bond Buyer Go 20-Bond Municipal Bond Index, which includes tax-exempt general obligation municipal bonds with an average rating of AA/Aa or higher. The projection of cash flows used to determine the discount rate assumed that contributions from plan members will be made at the current member contribution rates and that contributions from employers will be based on 70% of the actuarially determined contributions for the State employer and 100% of actuarially determined contributions for the local employers.

Accounting and Financial Reporting for Pensions - GASB 68 (Continued)

Public Employees Retirement System (PERS) (Continued)

Discount Rate (Continued)

Based on those assumptions, the plan's fiduciary net position was projected to be available to make projected future benefit payments of current plan members through 2057. Therefore, the long-term expected rate of return on plan investments was applied to projected benefit payments through 2057 and the municipal bond rate was applied to projected benefit payments after that date in determining the total pension liability.

<u>Sensitivity of the Borough's proportionate share of net pension liability to</u> changes in the discount rate

The following presents the Borough's proportionate share of the net pension liability of the participating employers as of June 30, 2019 respectively, calculated using the discount rate as disclosed above as well as what the Borough's proportionate share of the net pension liability would be if it was calculated using a discount rate that is 1-percentage point lower or 1-percentage point higher than the current rate:

		June 30, 2019	
	1%	At Current	1%
	Decrease	Discount Rate	Increase
	<u>5.28%</u>	<u>6.28%</u>	<u>7.28%</u>
Borough's proportionate share			
of the pension liability	\$13,193,830.00	\$10,372,916.00	\$8,128,864.00

Pension plan fiduciary net position

Detailed information about the pension plan's fiduciary net position is available in the separately issued Financial Report for the State of New Jersey Public Employees Retirement System (PERS). The report may be obtained at State of New Jersey Division of Pensions and Benefits P.O. Box 295 Trenton, New Jersey 08625-0295 http://www.state.nj.us/treasury/pensions.

Police and Firemen's Retirement System (PFRS)

At June 30, 2019, the State reported a net pension liability of \$30,325,569.00 for the Borough 's proportionate share of the total PFRS net pension liability. The total pension liability for the June 30, 2019 measurement date was determined by an actuarial valuation as of July 1, 2018, which was rolled forward to June 30, 2019. The Borough's proportion of the net pension liability was based on a projection of the Borough's long-term share of contributions to the pension plan relative to the projected contributions of all participating employers, actuarially determined.

Accounting and Financial Reporting for Pensions - GASB 68 (Continued)

Police and Firemen's Retirement System (PFRS) (Continued)

At June 30, 2019, the Borough's proportion was 0.2478020733 percent, which was a decrease of 0.0145018182 percent from its proportion measured as of June 30, 2018.

For the year ended June 30, 2019, the State recognized an actuarially determined pension expense of \$2,237,907.00. The pension expense recognized in the Borough's financial statements based on the April 1, 2019 billing was \$2,564,407.00.

At June 30, 2019, the State reported deferred outflows of resources and deferred inflows of resources related to PFRS from the following sources:

		Deferred Outflow of <u>Resources</u>	Deferred Inflow of <u>Resources</u>
Differences between expected and actual experience	\$	255,987.00	\$ 191,997.00
Changes of assumptions		1,039,119.00	9,800,946.00
Net difference between projected and actual earnings on pension plan investments			410,902.00
Changes in proportion and differences between the Borough's contributions and proportionate share of			
contributions	-	1,533,682.00	3,475,480.00
	\$	2,828,788.00	\$ 13,879,325.00

Other amounts reported as deferred outflows of resources and deferred inflows of resources related to pensions will be recognized in pension expense as follows:

Year Ended	
<u>June 30</u>	<u>Amount</u>
2020	\$ (1,978,196.60)
2021	(3,725,679.60)
2022	(2,751,881.60)
2023	(1,553,414.60)
2024	(1,041,364.60)
	\$ (11,050,537.00)

Accounting and Financial Reporting for Pensions - GASB 68 (Continued)

Police and Firemen's Retirement System (PFRS) (Continued)

Actuarial Assumptions

The total pension liability for the June 30, 2019 measurement date was determined by an actuarial valuation as of July 1, 2018, which rolled forward to June 30, 2019. This actuarial valuation used the following assumptions:

	June 30, 2019	June 30, 2018
Inflation	2.75%	2.25%
Salary Increases Through All Future Years	3.25-15.25% Based on Years of Service	2.10-9.98% Based on Age
Investment Rate of Return	7.00%	7.00%

Pre-retirement mortality rates were based on the Pub-2010 Safety Employee mortality table with a 105.6% adjustment for males and 102.5% adjustment for females, and with future improvement from the base year of 2010 on a generational basis. Post-retirement mortality rates were based on the Pub-2010 Safety Retiree Below-Median Income Weighted mortality table with a 96.7% adjustment for males and 96.0% adjustment for females, and with future improvement from the base year of 2010 on a generational basis. For beneficiaries (contingent annuitants), the Pub-2010 General Retiree Below-Median Income Weighted mortality table was used, unadjusted, and with future improvement from the base year of 2010 on a generational basis. Disability rates were based on the Pub-2010 Safety Disabled Retiree mortality table with a 152.0% adjustment for males and 109.3% adjustment for females, and with future improvement from the base year of 2010 on a generational basis. Mortality improvement is based on Scale MP-2019.

The actuarial assumptions used in the July 1, 2018 valuation were based on the results of an actuarial experience study for the period July 1, 2013 to June 30, 2018.

Accounting and Financial Reporting for Pensions - GASB 68 (Continued)

Police and Firemen's Retirement System (PFRS) (Continued)

Long-Term Rate of Return

In accordance with State statute, the long-term expected rate of return on plan investments (7.00 percent at June 30, 2019 and June 30, 2018) is determined by the State Treasurer, after consultation with the Directors of the Division of Investment and Division of Pensions and Benefits, the board of trustees and the actuaries. The long-term expected rate of return was determined using a building block method in which best-estimate ranges of expected future real rates of return (expected returns, net of pension plan investment expense and inflation) are developed for each major asset class. These ranges are combined to produce the long-term expected rate of return by weighting the expected future real rates of return by the target asset allocation percentage and by adding expected inflation. Best estimates of arithmetic rates of return for each major asset class included in PFRS's target asset allocation as of June 30, 2019 are summarized in the following table:

	Long- i erm
Target	Expected Real
<u>Allocation</u>	Rate of Return
3.00%	4.67%
5.00%	2.00%
5.00%	2.68%
10.00%	4.25%
2.00%	5.37%
6.00%	7.92%
2.50%	9.31%
7.50%	8.33%
28.00%	8.26%
12.50%	9.00%
6.50%	11.37%
12.00%	10.85%
	Allocation 3.00% 5.00% 5.00% 10.00% 2.00% 6.00% 2.50% 7.50% 28.00% 12.50% 6.50%

Discount Rate

The discount rate used to measure the total pension liability was 6.85% and 6.51% as of June 30, 2019 and June 30, 2018, respectively. This single blended discount rate was based on the long-term expected rate of return on pension plan investments of 7.00% for both June 30, 2019 and June 30, 2018 and a municipal bond rate of 3.50% and 3.87% as of June 30, 2019 and June 30, 2018 respectively based on the Bond Buyer Go 20-Bond Municipal Bond Index, which includes tax-exempt general obligation municipal bonds with an average rating of AA/Aa or higher.

Accounting and Financial Reporting for Pensions - GASB 68 (Continued)

Police and Firemen's Retirement System (PFRS) (Continued)

Discount Rate (Continued)

The projection of cash flows used to determine the discount rate assumed that contributions from plan members will be made at the current member contribution rates and that contributions from employers and the nonemployer contributing entity will be made based on the contribution rate in the most recent fiscal year. The State employer contributed 70% of the actuarially determined contributions and the local employers contributed 100% of their actuarially determined contributions. Based on those assumptions, the plan's fiduciary net position was projected to be available to make projected future benefit payments of current plan members through 2076. Therefore, the long-term expected rate of return on plan investments was applied to projected benefit payments through 2076, and the municipal bond rate was applied to projected benefit payments after that date in determining the total pension liability.

Sensitivity of the Borough's proportionate share of the net pension liability to changes in the discount rate

The following presents the Borough's proportionate share of the net pension liability of the participating employers as of June 30, 2019 respectively, calculated using the discount rate as disclosed above as well as what the Borough's proportionate share of the net pension liability would be if it was calculated using a discount rate that is 1-percentage point lower or 1-percentage point higher than the current rate:

		June 30, 2019	
	1%	At Current	1%
	Decrease	Discount Rate	Increase
	<u>5.85%</u>	<u>6.85%</u>	<u>7.85%</u>
Borough's proportionate share			
of the PFRS pension liability	\$40,989,118.00	\$30,325,569.00	\$21,499,945.00

Accounting and Financial Reporting for Pensions - GASB 68 (Continued)

Police and Firemen's Retirement System (PFRS) (Continued)

Special Funding Situation

In accordance with N.J.S.A. 43:16A-15, local participating employers are responsible for their own contributions based on actuarially determined amounts, except where legislation was passed which legally obligated the State if certain circumstances occurred. The legislation which legally obligates the State is as follows: Chapter 8, P.L. 2000, Chapter 318, P.c. 2001, Chapter 86, P.L. 2001, Chapter 511, P.L. 1991, Chapter 109, P.c. 1979, Chapter 247, P.L. 1993 and Chapter 201, P.L. 2001. The amounts contributed by the State on behalf of the Borough under this legislation is considered to be a special funding situation as defined by GASB Statement No. 68, and the State is treated as a nonemployer contributing entity. Since the Borough does not contribute under this legislation directly to the plan (except for employer specific financed amounts), there is no net pension liability or deferred outflows or inflows to disclose in the notes to the financial statements of the Borough related to this legislation.

At June 30, 2019 and 2018, the State's proportionate share of the net pension liability attributable to the Borough for the PFRS special funding situation is \$4,788,465.00 and \$4,821,278.00, respectively.

At June 30, 2019, the Borough's and State of New Jersey's proportionate share of the PFRS net pension liability were as follows:

Borough's Proportionate Share of Net Pension Liability \$30,325,569.00

State of New Jersey Proportionate Share of Net Pension Liability Associated with the Borough

4,788,465.00

\$35,114,034.00

Pension plan fiduciary net position

Detailed information about the pension plan's fiduciary net position is available in the separately issued Financial Report for the State of New Jersey Police and Firemen's Retirement System (PFRS). The report may be obtained at State of New Jersey Division of Pensions and Benefits P.O. Box 295 Trenton, New Jersey 08625-0295 http://www.state.nj.us/treasury/pensions.

NOTE 7: COMPENSATED ABSENCES

Under the existing policy of the Borough, employees are allowed to accumulate unused sick pay over the life of their working careers, which may be taken as time off, or paid at a later date, at an agreed upon rate. A reasonable estimate of such unpaid compensation is not readily available from the Borough but is probably material. Under accounting principles and practices prescribed by the Division of Local Government Services, Department of Community Affairs, State of New Jersey, accumulated cost of such paid compensation is not required to be reported in the financial statements as presented and any amounts required to be paid are raised in that year's budget and no liability is accrued on December 31, 2019.

NOTE 8: LITIGATION

The Borough is involved in a number of legal proceedings, the resolution of which, could result in damages against the Borough. These potential liabilities under New Jersey reporting requirements will be reflected in the financial statements when paid. In addition, there are other pending lawsuits in which the Borough is involved. Many of these lawsuits are presently in the preliminary or discovery stages, with the probability of a successful defense unknown at this time and the amounts of eventual settlements cannot be accurately determined.

NOTE 9: CONTINGENT LIABILITIES

The Borough participated in several financial assistance grant programs. Entitlement to the funds is generally conditional upon compliance with terms and conditions of the grant agreements and applicable regulations, including the expenditure of funds for eligible purposes. These programs are also subject to compliance and financial audits by the grantors or their representatives. As of December 31, 2019, the Borough does not believe that any material liabilities will result from such audits.

NOTE 10: RISK MANAGEMENT

The Borough is exposed to various risks of loss related to torts; theft of, damage to, and destruction of assets; errors and omissions; injuries to employees; and natural disasters. The Borough participates in a self insurance program though the Public Entity Joint Insurance Fund covering each of those risks of loss. The Fund is operated in accordance with regulations of the New Jersey Department of Insurance and the Division of Local Government Services of the Department of Community Affairs. Management believes such coverage is sufficient to preclude any significant uninsured losses to the Borough. Settled claims have not exceeded this commercial coverage in any of the past three fiscal years.

NOTE 10: RISK MANAGEMENT (CONTINUED)

New Jersey Unemployment Compensation Insurance - The Borough has elected to fund its New Jersey Unemployment Compensation Insurance under the "Benefit Reimbursement Method". Under this plan, the Borough is required to reimburse the New Jersey Unemployment Trust Fund for benefits paid to its former employees and charged to its account with the State. The Borough is billed quarterly for amounts due to the State. Below is a summary of Borough contributions, employee contributions, reimbursements to the State for benefits paid, and the ending balance of the Borough's expendable trust fund for the current and previous two years:

<u>Year</u>	Borough Contributions		Interest/Employee Contributions	Amount <u>Reimbursed</u>	Ending <u>Balance</u>
2019 2018	\$ 25,000.00	\$ \$	9.70	\$ 624.80	\$ 70,477.49 71,092.59
2017	40,000.00	φ			46,092.59

NOTE 11: DEFERRED COMPENSATION PLAN

The Borough offers its employees a deferred compensation plan created in accordance with Internal Revenue Code Section 457. The plan, available to all Borough employees does not make any contribution to the plan. The deferred compensation is not available to employees until retirement, death, disability, termination or financial hardship.

In accordance with the requirements of the Small Business Job Protection Act of 1996 and the funding requirements of Internal Revenue Code Section 457(g), the Borough's Plan was amended to require that all amounts of compensation deferred under the Plan are held for the exclusive benefits of plan participants and beneficiaries. All assets and income under the Plan are held in trust, in annuity contracts or custodial accounts.

All assets of the plan are held by an independent administrator.

The accompanying financial statements do not include the Borough's Deferred Compensation Plan activities.

NOTE 12: INTERFUND RECEIVABLES AND PAYABLES

The following interfund balances remained on the balance sheets of the various funds at December 31, 2019:

<u>Fund</u> Current Fund	Interfund <u>Receivable</u> \$550,589.58	Interfund <u>Payable</u> \$18,541,239.23
Grant Fund	84,033.83	60,000.00
Animal Control Fund		8,806.40
Trust Other Fund		817,208.66
General Capital Fund	18,792,630.88	
	\$19,427,254.29	\$19,427,254.29

All balances resulted from the time lag between the dates that short-term loans were disbursed and payments between funds were made.

NOTE 13: GASB 75: POST-EMPLOYMENT BENEFITS OTHER THAN PENSIONS

Plan Description

The Borough's defined benefit OPEB plan, Borough of Roselle Retiree Medical Plan (the Plan), provides OPEB for all eligible employees of the Borough in accordance with the terms of their labor agreements. The Plan is a single-employer defined benefit OPEB plan administered by the Borough. No assets are accumulated in a trust that meets the criteria in paragraph 4 of Statement 75.

Summary of Benefits

The Plan provides retirees and their eligible dependents medical and prescription drug benefits provided that they have meet the eligibility requirement contained in the Borough' various labor agreements.

Employees Covered by Benefits Terms

benefits payments	137
Inactive employees entitled to but not currently receiving benefits payments	-0-
Active Employees	168
	305

NOTE 13: GASB 75: POST-EMPLOYMENT BENEFITS OTHER THAN PENSIONS (CONTINUED)

Contributions

The contribution requirements of the Borough and Plan members are established and maybe be amended by the Borough's governing body.

Retirees and their dependents are required to contribute toward the cost of the postretirement medical and prescription drug coverage in accordance with the provisions set forth under Chapter 78. An employee who retires after satisfying the eligibility requirements who had less than 20 years of PERS or PFRS service as of June 28, 2011, shall be required to contribute toward the cost of postretirement healthcare benefits. The retirement contributions are based on a percentage of the postretirement healthcare cost and vary based on coverage tier and amount of PERS or PFRS pension amounts based on tables presented in the Borough's plan document, ranging from 3.5% to 35%.

OPEB Liability

The Borough's total OPEB liability of \$270,727,413 was measured as of December 31, 2019, and was determined by an actuarial valuation as of that date.

Actuarial Assumptions

The total OPEB liability in the December 31, 2018 actuarial valuation was determined using the following actuarial assumptions, applied to all periods included in the measurement, unless otherwise specified:

Inflation 3.0%

Salary Increases 3.0%

Healthcare cost trend rates 8.0 percent decreasing to an ultimate rate of 5.0 percent.

RP 2014 Healthy Male and Female Tables are based on the Employee and Healthy Annuitant Tables for both pre & post retirement projected with mortality improvements using the most current Society of Actuaries Mortality Improvement Scale MP-2018.

The actuarial assumptions used in the December 31, 2019 valuation were based on the results of an actuarial experience study for the period January 1, 2018–December 31, 2018.

NOTE 13: GASB 75: POST-EMPLOYMENT BENEFITS OTHER THAN PENSIONS (CONTINUED)

Discount Rate

The discount rate under GASB 75 should be the single rate that reflects (a) the long-term expected rate of return on plan investments that are expected to be used to finance the benefit payments, to the extent that the plan's fiduciary net position is projected to be sufficient to make projected benefit payments and the assets are expected to be invested using a strategy to achieve that return and (b) a yield or index rate for 20-year, tax exempt general obligations municipal bonds with an average rating of AA/AAa or higher (or an equivalent quality on another scale) to the extent that the conditions in (a) are not met.

The selected discount rate of 2.90% is based on the prescribed discount interest rate methodology under GASB No. 74/75 using an average of three 20-year bond indices (e.g., Bond Buyer-20 Bond GO, S&P Municipal Bond 20 Year High Grade Rate Index, and Fidelity GA AA 20 Years) as of December 31, 2019.

Changes in the Total OPEB Liability

<u>Sensitivity of the Total OPEB liability to changes in the discount rate and healthcare cost trend rates</u>

The following presents the total OPEB liability of the Borough, as well as what the Borough's total OPEB liability would be if it were calculated using a discount rate that is 1-percentage point lower or 1-percentage point higher than the current discount rate:

	OPEB
	<u>Liability</u>
Balance at 12/31/18	\$211,987,249
Changes for the year:	
Service cost	3,173,088
Interest	7,600,585
Changes in assumptions or	
other inputs	52,237,292
Benefit payments	(4,270,801)
Net changes	58,740,164
-	
Balance at 12/31/19	\$270,727,413

	1.00%	At Discount	1.00%
	<u>Decrease (1.90%)</u>	Rate (2.90)	Increase (3.90%)
OPEB Liability	\$354,355,432	\$270,727,413	\$213,508,025

NOTE 13: GASB 75: POST-EMPLOYMENT BENEFITS OTHER THAN PENSIONS (CONTINUED)

Sensitivity of the Total OPEB liability to changes in the healthcare cost trend rates

The following presents the total OPEB liability of the Borough, as well as what the Borough's total OPEB liability would be if it were calculated using healthcare cost trend rates that are 1-percentagepoint lower or 1-percentage-point higher than the current healthcare cost trend rates:

	_	December 31, 2019						
		1.00%	1.00%					
		Decrease	Trend Ra	<u>ate</u>	<u>Increase</u>			
	OPEB Liability	\$203,012,8	\$16 \$270,727	7,413	\$366,555,104			
NOTE 14:	DEFERRED CHARGES Current Fund:		BALANCE DECEMBER 31, 2019		2020 BUDGET <u>APPROPRIATION</u>			
Overexpenditure of Appropriations Overexpenditure of Appropriation Reserves	\$	381,038.15 8,523.15	\$	381,530.15 8,523.15				
		\$ _	\$389,561.30	\$	\$389,561.30			

NOTE 15: TAX APPEALS

There are several tax appeals filed with the State Tax Court of New Jersey requesting a reduction of assessments. Any reduction in assessed valuation will result in a refund of prior years' taxes in the year of settlement, which may be funded from tax revenues through the establishment of a reserve or by the issuance of refunding bonds per N.J.S.A. 40A:2-51.

NOTE 16: SUBSEQUENT EVENTS

The Borough has evaluated subsequent events occurring after the financial statement date through October 14, 2020 which is the date the financial statements were available to be issued.

Subsequent to the date of these Financial Statements the COVID-19 Corona Virus spread across the State of New Jersey and the Nation as a whole. The impact of this virus on the Borough's operations in 2020 cannot reasonably be estimated at this time but may negatively affect revenues.

BOROUGH OF ROSELLE SUPPLEMENTARY SCHEDULES
SUPPLEMENTARY SCHEDULES
FISCAL YEAR ENDED DECEMBER 31, 2019

CURRENT FUND

SCHEDULE OF CASH COLLECTOR-TREASURER

	REF.				CURRENT <u>FUND</u>				GRANT <u>FUND</u>
Balance, December 31, 2018	Α			\$	9,024,641.59			\$	427,625.23
Increased by Receipts:									
Grants Receivable	A-7	\$				\$	180,079.09		
Taxes Receivable	A-8		64,949,020.52						
Revenue Accounts Receivable	A-11		6,395,442.89						
Tax Title Liens	A-9		102,044.66						
State of New Jersey, Chapter 20, P.L. 1971	A-13		69,000.00						
Deferred Charges	A-25								
Grants-Unappropriated	A-18						12,893.82		
Petty Cash	Contra		800.00						
Prepaid Taxes	A-21		391,898.22						
Tax Overpayments	A-6		119,828.43						
Due Current Fund	A-19						311,627.82		
Due General Capital Fund	A-29						60,000.00		
Interfunds	A-16		48,200,843.72						
Investment	A-29								
Miscellaneous Revenue Not Anticipated	A-2		272,375.76						
Appropriation Refunds	A-3		1,678,291.26						
Appropriation Reserve Refunds	A-17		, ,						
Due Roselle Public Library	A-15		330,723.35						
Sale of Municipal Assets	A-12		, , , , , , , , , , , , , , , , , , , ,						
Due State of New Jersey - DCA Fees	A-28		15,518.00						
Due State of New Jersey - Marriage Licenses	A-20		2,847.00						
, ,			,-		122,528,633.81				564,600.73
				\$	131,553,275.40			\$	992,225.96
Decreased by Disbursements:									
2019 Appropriations	A-3	\$	39,106,568.21			\$			
2018 Appropriation Reserves	A-17		811,160.72						
Reserve for Grants Appropriated	A-14						375,680.77		
Interfunds	A-16:A-	19	28,985,707.45				418,906.18		
Refund of Tax Overpayments	A-6		94,058.69						
County Taxes	A-22		7,335,353.10						
Local District School Tax	A-23		26,330,161.40						
Due State of New Jersey - Marriage Licenses	A-20		5,400.00						
Expenditure Without an Appropriation	A-25		,						
Reserve for Tax Map Revision	A-31								
Encumbrances Payable	A-24		49,672.78						
Petty Cash	Contra		800.00						
Due State of New Jersey	A-27		000.00						
Refund of Prior Year Revenues	A-1		51,460.61						
Refund of Prior Year Senior Citizens Allowed	A-13		0.,.00.0.						
Refund of Current Year Revenue -Construction Fees	A-2		4,256.00						
Refund of Current Year Revenue - Recreation Fees	A-2		300.00						
Refund of Current Year Revenue - Fees and Permits	A-2		375.00						
Prepaid Insurance	A-2 A-30		594,930.11						
Due County of Union - P.I.L.O.T	A-30 A-2		47,769.40						
Due Roselle Public Library	A-2 A-15		316,905.47						
Due State of New Jersey - DCA Fees	A-15 A-28		20,381.00						
Contra	M-20		20,301.00			_			
Oonua					103,755,259.94				794,586.95
				_	100,100,200.04			_	7 37,000.30
Balance, December 31, 2019	Α			\$	27,798,015.46			\$	197,639.01
				_ =				_ =	

CURRENT FUND

SCHEDULE OF CHANGE FUND

<u>OFFICE</u>		BALANCE DECEMBER 31, 2019 AND 2018
Collector Municipal Court		\$ 200.00 200.00
		\$ 400.00
	<u>REF.</u>	А
		<u>"A-6"</u>
	SCHEDULE OF TAX OVERPAYMENTS	
Balance, December 31, 2018	А	\$ 335,553.52
Increased by: Tax Overpayments Received	A-4	119,828.43
rax Overpayments received	A-7	\$ 455,381.95
Decreased by: Cash Disbursements Applied to Taxes Receivable Applied to Prepaid Taxes	A-4 \$ A-8 A-21	94,058.69 197,980.08 158,669.86
Applied to Fiebaid Taxes	M-21	450,708.63
Balance, December 31, 2019	Α	\$ 4,673.32

GRANT FUND

SCHEDULE OF GRANTS RECEIVABLE

			BALANCE DECEMBER 31, 2018		ANTICIPATED IN 2019 BUDGET		<u>RECEIPTS</u>		BALANCE DECEMBER 31, 2019
Municipal Alliance Grant		\$	33,085.96	\$	18,868.00	\$	10,518.93	\$	41,435.03
Green Communities			2,000.00						2,000.00
Bulletproof Vest Partnership Grant			22,568.37				5,777.92		16,790.45
Edward Byrnes Memorial Justice Grant			15,000.00						15,000.00
Greening Union County			19,818.00						19,818.00
Greening Grant			2,670.00						2,670.00
Union County Kids Recreation			54,000.00						54,000.00
Body Armor Replacement Fund					3,348.00				3,348.00
Alcohol Education and Rehab Fund					723.37		723.37		
Comcast Technology Grant			60,000.00						60,000.00
CDBG YEAR 44			120,000.00				22,289.11		97,710.89
CDBG YEAR 44					32,250.00				32,250.00
Neighborhood Preservation Program					125,000.00				125,000.00
Union County Means			500.00						500.00
Healthy Neighborhoods			1.00						1.00
McDonalds Bulletproof Vest			1,000.00						1,000.00
Groundwork Elizabeth - Plant a Tree					500.00		500.00		
Union County Kids Recreation					46,000.00				46,000.00
WIA Youth Program In School Youth			100.00						100.00
Distracted Driving Statewide Crackdown			563.75						563.75
Arminio Field Turf Grant			50,000.00						50,000.00
Safe and Secure Communities					60,000.00		60,000.00		
Hazard Mitigation Grant			75,000.00						75,000.00
Drive Sober Get Pulled Over			1,112.80						1,112.80
Recreational Opportunities for Indiv. w/ Disab.			30,000.00						30,000.00
Drunk Driving Enforcement Fund			25,634.66						25,634.66
Summer Food Program			95,838.19		69,278.22		43,619.60		121,496.81
Community Policing			10,000.00						10,000.00
SAMSHA Grant			139,385.21						139,385.21
SAMSHA GRANT 18			125,000.00						125,000.00
SAMSHA GRANT 19					125,000.00				125,000.00
Clean Communities		_			36,650.16	_	36,650.16		
		\$	883,277.94	\$	517,617.75	\$	180,079.09	\$	1,220,816.60
	REF.	_	А	=	A-2	_	A-4	=	А

BOROUGH OF ROSELLE

CURRENT FUND

SCHEDULE OF TAXES RECEIVABLE AND ANALYSIS OF PROPERTY TAX LEVY

BALANCE DECEMBER <u>31, 2019</u>	49,232.82	2,057,851.77	2,107,084.59	∢												
TRANSFERRED TO TAX TITLE LIENS	54,687.65 \$	109,673.98	164,361.63 \$	A-9												
OVERPAYMENT <u>APPLIED</u>	40,215.53 \$	157,764.55	197,980.08 \$	A-2:A-6												
CANCELED	22,638.53 \$	252,842.45	275,480.98 \$						64,731,464.85 994,920.03	65,726,384.88	24,630,195.00		7 405 618 95	000000000000000000000000000000000000000	33,690,570.93	65,726,384.88
2019	2,264,353.63 \$	62,764,666.89	65,029,020.52 \$	A-2		64,949,020.52 80,000.00	65,029,020.52		- F	Ⅱ છ	₩	7 293 540 90	112,078.05	32,343,162.00 464,226.52	1 1 1 1 1 1 1 1 1 1 1 1 1 1 1 1 1 1 1 1	IJ ₩
COLLECTED 2018	↔	383,585.24	383,585.24 \$	A-2:A-21	1	₩ ₩	€				т.	₩		€		
ADDED	16,017.95 \$		16,017.95 \$		REF.	A4 A-13					A-23	7.2.∆	A-22	A-2 A-2		
<u>2019</u> <u>LEVY</u>	€9	65,726,384.88	65,726,384.88 \$			eductions Allowed					act)			s (Abstract)		
BALANCE DECEMBER <u>31, 2018</u>	2,415,110.21 \$		2,415,110.21 \$	۷		Cash Senior Citizens and Veterans Deductions Allowed		Analysis of Property Tax Levy: Tax Yield:	General Purpose Tax Added Taxes		Tax Levy: Local District School Tax (Abstract)	Inty Laxes:	Due County for Added Taxes	Local Tax for Municipal Purposes (Abstract) Minimum Library Tax Add: Additional Tax I axiad	י אממונטומו ומא בפעופט	
YEAR	2018 and Prior \$	2019	₩	REF.		Cash Senior		Anal Tax	Ge Adr		Tax	10) 10)	Du	Lock Mini		

CURRENT FUND

SCHEDULE OF TAX TITLE LIENS

	REF.		
Balance, December 31, 2018	Α	\$	590,171.53
Increased by: Transfer From Taxes Receivable Interest and Costs	A-8	\$ 164,361.63 12,436.85	766,970.01 766,970.01
Decreased by: Cash Receipts	A-2:A-4	\$ 102,044.66	102,044.66
Balance, December 31, 2019	Α	\$	664,925.35

<u>"A-10"</u>

SCHEDULE OF PROPERTY ACQUIRED FOR TAXES (AT ASSESSED VALUATION)

Balance, December 31, 2019 and December 31, 2018

Α

\$ 2,180,332.00

CURRENT FUND

SCHEDULE OF REVENUE ACCOUNTS RECEIVABLE

BALANCE DECEMBER 31, 2019																					31,026.79																		31,026.79
COLLECTED BY TREASURER	4,435.82 \$		11,948.50	2,726.40		11,284.00	315.00		1,057.88	4,227.00		1,389.65	388.00		21,804.56		17,053.33		10,580.00		381,980.96		748,920.51		43,260.20	463,574.08	26,455.43	214,265.09	231,655.53	203,759.00	2,238,222.00	32,272.94	369,312.65	62,762.83	75,000.00	25,000.00	1,191,791.53		6,395,442.89
ACCRUED IN 2019	4,435.82 \$		11,948.50	2,726.40		11,284.00	315.00		1,057.88	4,227.00		1,389.65	388.00	00.0	21,804.56	0.00	17,053.33	0.00	10,580.00	0.00	380,720.48	0.00	748,920.51	0.00	43,260.20	463,574.08	26,455.43	214,265.09	231,655.53	203,759.00	2,238,222.00	32,272.94	369,312.65	62,762.83	75,000.00	25,000.00	1,191,791.53		6,394,182.41 \$
BALANCE DECEMBER 31, 2018	€																				32,287.27																		32,287.27 \$
	↔																																				ļ	•	₽
REF	A-2		A-2	A-2		A-2	A-2		A-2	A-2		A-2	A-2		A-2		A-2		A-2		A-2		A-2		A-2	A-2	A-2	A-2	A-2	A-2	A-2	A-2	A-2	A-2	A-2	A-2	A-2		
	Clerk: Fees and Permits	Licenses:	ABC	Other	Board of Health	Fees and Permits	Other Licenses	Vital Statistics	Fees and Permits	Other Licenses	Police:	Fees and Permits	Other Licenses	Fire:	Fees and Permits	Public Works:	Fees and Permits	Planning/Zoning:	Fees and Permits	Municipal Court:	Fines and Costs	Construction Code Official:	Fees and Permits	Recreation:	Fees and Permits	Interest and Cost on Taxes	Parking Meters	Interest on Investments and Deposits	Cable Television Franchise Tax	Consolidated Municipal Purpose Tax Relief Act	Energy Receipts Tax	Uniform Fire Safety Act	Ambulance Revenue	Cell Tower	Police Outside Overtime Fees	Sale of Municipal Assets	P.I.L.O.T.		

A-4

REF.

CURRENT FUND

SCHEDULE OF RESERVE FOR TAX MAP AND REVISION AND RECODIFICATION OF ORDINANCES

REF.

Balance, December 31, 2019 and December 31, 2018

Α

159,362.50

CURRENT FUND

SCHEDULE OF DUE FROM STATE OF NEW JERSEY FOR SENIOR CITIZENS AND VETERANS DEDUCTIONS

	REF.		
Balance, December 31, 2018	Α	\$	320.00
Charged: Senior Citizens Deductions per Tax Billings Veterans Deductions per Tax Billings Senior Citizens and Veterans Deductions Allowed by Tax Collector	\$	20,250.00 58,750.00 1,000.00	80,000.00 80,320.00
Decreased by: Cash Receipts	A-4 \$	69,000.00	69,000.00
Balance, December 31, 2019	Α	\$	11,320.00
ANALYSIS OF STATE SHARE OF 2019 SENIOR CITIZENS AND VETERANS DEDUCTIONS ALLOWED Senior Citizens Deductions per Tax Billings		\$	20,250.00
Veterans Deductions per Tax Billings Senior Citizens Deductions Allowed by Tax Collector			58,750.00 1,000.00
State Share Realized	A-8	\$	80,000.00

GRANT FUND

SCHEDULE OF RESERVE FOR GRANTS APPROPRIATED

BALANCE DECEMBER <u>31, 2019</u>	24,859.73 5,760.97 15,000.00 22,929.96 7,601.26 3,487.50	50,423.89 196,560.94 5,960.00 162,783.61 21,000.00 2,200.03 22,790.96 105,376.59 69,990.86	120,000.00 12,250.00 50,000.00 793.30 10,000.00 15,000.00 60,000.00 125,000.00 5,799.90 5,799.90 500.00 5,799.90 5,799.90	1,237,569.50 A
EXPENDED	23,334.51 \$ 2,472.35 14,891.45	98,841.69 41,249.94 8,468.74 81,350.64 33,000.00	20,000.00 206.70 5,160.02 60,000.00	402,460.30 \$ 375,680.77 26,779.53 402,460.30
APPROPRIATED	18,868.00 \$ 4,717.00 723.37	36,650.16 69,278.22 125,000.00	32,250.00 125,000.00 3,348.00 500.00 60,000.00 46,000.00	A-3 \$ \$ \$ \$ \$ \$ \$ \$ \$ \$ \$ \$ \$ \$ \$ \$ \$ \$ \$
TRANSFERRED FROM ENCUMBRANCES PAYABLE	394.01	3,585.60	2,254.32	22,808.40 \$
BALANCE DECEMBER 31, 2018	29,326.24 \$ 3,122.31 15,000.00 37,821.41 6,877.89 3,487.50	62,191.53 88,088.23 135,751.46 5,960.00 114,267.28 54,000.00 2,200.03 22,790.96 107,153.35 69,990.86	120,000.00 50,000.00 1,000.00 15,000.00 60,000.00 5,357.60 75,000.00	1,094,886.65 \$
	↔			\$ <u>REF.</u> A-4 A-26
	Municipal Alliance Grant Municipal Alliance Grant Match Edward Byrnes Memorial Justice Grant Drunk Driving Enforcement Fund Alcohol Education and Rehab. Fund Bulletproof Vest. Partnership	Clean Communities Program Recycling Tonnage Grant Summer Food Program Greening Grant SAMSHA Union County Kids Recreation Community Policing UEZ Administration Grant 13 UEZ Improvement Program UEZ Improvement Grant	CDBG Year 44 CDBG Year 45 Aminio Field Turf Grant McDonalds Bulletproof Vest Union County Recycling Enhancement ROID Comcast Technology Grant Neighborhood Preservation Program Union County Means Grant Body Armor Replacement Fund Groundwork Elizabeth-Plant a Tree Safe and Secure Communities Union County KIDS Recreation Hazard Mitigation Grant	Cash Disbursements Encumbrances Payable

CURRENT FUND

SCHEDULE OF DUE ROSELLE PUBLIC LIBRARY

	REF.	
Balance, December 31, 2018 (Due to)	Α	\$ 3,783.66
Increased by: Cash Receipts	A-4	\$ 330,723.35 334,507.01
Decreased by: Cash Disbursements	A-4	 316,905.47
Balance, December 31, 2019 (Due to)	Α	\$ 17,601.54

CURRENT FUND

SCHEDULE OF INTERFUNDS

	REF.		TOTAL	TRUST OTHER <u>FUND</u>	GENERAL CAPITAL <u>FUND</u>	ANIMAL CONTROL TRUST FUND	GRANT <u>FUND</u>
Balance, December 31, 2018: Due From	∢	↔	1,227,502.42 \$	263,056.09 \$	929,470.60 \$	7,014.20 \$	27,961.53
Cash Receipts Transferred to Federal and State Grants	A-4 A-19		48,200,843.72 522,334.75	141,024.89	47,640,901.65	11.00	418,906.18 522,334.75
Animal Control Excess Transferred to Federal and State Grants Cash Disbursements	A-1 A-19	I	1,701.20 517,617.75 28,985,707.45	419,751.98	28,254,225.65	1,701.20	517,617.75 311,627.82
Balance, December 31, 2019: Due From Due To	∢ ∢	↔ ↔	550,589.58 \$ 18,541,239.23 \$	541,783.18 \$	\$ 18,457,205.40 \$	8,806.40 \$	84,033.83

CURRENT FUND

SCHEDULE OF YEAR 2018 APPROPRIATION RESERVES

	BALANCE DECEMBER 31, 2018 RESERVED	PRIOR YEAR ENCUMBRANCES	BALANCE AFTER TRANSFERS	PAID OR CHARGED	BALANCE LAPSED	OVEREXPENDED
SALARIES AND WAGES						
Administrative and Executive	\$ 43,181.04		\$ 43,181.04	\$	\$ 43,181.04	\$
Borough Clerk	24,657.40		24,657.40		24,657.40	
Borough Council	98.68		98.68		98.68	
Revenue Administration	7,239.52		7,239.52		7,239.52	
Legal Services and Costs	8,846.00		8,846.00		8,846.00	
Prosecutor	14,999.78		14,999.78		14,999.78	
Public Buildings and Grounds	34,986.17		34,986.17		34,986.17	
Planning Board	500.14		500.14		500.14	
Zoning Board of Adjustment	9,999.88		9,999.88		9,999.88	
Fire Department	73,601.41		73,601.41		73,601.41	
Traffic Control-School Crossing Guards	9,397.13		9,397.13		9,397.13	
Code Enforcement	17,879.79		17,879.79		17,879.79	
Police Dispatch 911	6,247.60		6,247.60		6,247.60	
Municipal Court	80,448.21		80,448.21		80,448.21	
Public Defender Construction Code Official	49.64 36.114.30		49.64 36,114.30		49.64 36.114.30	
Construction Code Official	30,114.30	,	30,114.30		30,114.30	
OTHER EXPENSES						
Administrative and Executive	21,515.28	72,949.21	94,464.49	84,473.41	9,991.08	
Borough Clerk	27.803.85		37.145.76	8.753.82	28.391.94	
Borough Council	9,259.07		17,365.73	8,176.66	9,189.07	
Human Resources	50,852.14		54,378.04	11,741.56	42,636.48	
Financial Administration	50,661.76	14,250.78	64,912.54	31,709.57	33,202.97	
Annual Audit	550.00)	550.00		550.00	
Assessment of Taxes	27,661.40	642.25	28,303.65	642.25	27,661.40	
Revenue Administration	4,882.45	2,733.16	7,615.61	4,188.16	3,427.45	
Legal Services and Costs	124,681.10	26,692.08	151,373.18	37,593.40	113,779.78	
Prosecutor	1,800.00)	1,800.00		1,800.00	
Engineering Services and Costs	24,654.25	4,357.50	29,011.75	8,107.50	20,904.25	
Hispanic/Latino Board	4,631.39	568.61	5,200.00		5,200.00	
Public Buildings and Grounds		63,431.67	63,431.67	66,689.01		3,257.34
Planning Board	3,890.05	215.45	4,105.50	150.45	3,955.05	
Senior Advisory Board		1,714.25	1,714.25		1,714.25	
Zoning Board of Adjustments	4,279.00)	4,279.00	1,803.45	2,475.55	
Redevelopment Agency	43,927.70		94,707.70	71,448.63	23,259.07	
Shade Tree Commission	5,982.68		31,850.14	25,803.46	6,046.68	
Economic Development	10,164.66		19,370.18	9,205.52	10,164.66	
Group Insurance for Employees	228,275.10		234,062.21	5,583.80	228,478.41	
Workers' Compensation	43,224.00		43,224.00		43,224.00	
Other Insurance Premiums	61,816.86		61,816.86		61,816.86	
Fire Department	1,646.45		19,127.20	17,458.75	1,668.45	
Police Department	20,303.14		66,834.09	59,654.20	7,179.89	
Traffic Control-School Crossing Guards	4,777.47		6,049.28	1,271.81	4,777.47	
Emergency Management Services	35,878.98		36,019.36	201.38	35,817.98	
Code Enforcement	15,929.77		19,179.77	8,052.86	11,126.91	
Maintenance of Vehicles		14,111.19	14,111.19	13,245.65	865.54	
Recycling	31,129.04		38,886.91	11,979.28	26,907.63	
Solid Waste Collection	54,500.36		201,436.94	149,404.13	52,032.81	
Police Dispatch 911	2,988.03	1,329.97	4,318.00	1,329.97	2,988.03	

CURRENT FUND

SCHEDULE OF YEAR 2018 APPROPRIATION RESERVES

		BALANCE DECEMBER 31, 2018 <u>RESERVED</u>	PRIOR YEAR ENCUMBRANCES		BALANCE AFTER TRANSFERS		PAID OR CHARGED		BALANCE <u>LAPSED</u>	OVEREXPENDED
OTHER EXPENSES (CONTINUED)										
Snow Removal	\$	23,983.81	\$ 628.34	\$	24,612.15	\$	6,636.68	\$	17,975.47	\$
Board of Health			27,696.99		27,696.99		32,962.80			5,265.81
Parking Enforcement		500.00			500.00				500.00	
Community Services		1,525.69	1,070.64		2,596.33		1,070.64		1,525.69	
Recreation		62,228.78	9,982.77		72,211.55		26,265.77		45,945.78	
Municipal Court		15,812.64	780.00		16,592.64		2,593.31		13,999.33	
Public Employee Occupational Safety Health A	ct	10,000.00			10,000.00				10,000.00	
Public Defender		1,000.00			1,000.00				1,000.00	
Construction Code Official		17,608.44	9,207.23		26,815.67		758.56		26,057.11	
Gasoline		35,473.46	27,467.79		62,941.25		27,467.79		35,473.46	
Electricity		8,319.29	8,023.98		16,343.27		8,023.98		8,319.29	
Natural Gas (Natural Gas and Heating Oil)		8,970.69	2,458.35		11,429.04		2,458.35		8,970.69	
Telephone and Telegraph			17,003.38		17,003.38		17,003.38			
Street Lighting			39,720.05		39,720.05		39,720.05			
Fire Hydrant Service		39,234.65			39,234.65				39,234.65	
Water		379.12	1,718.39		2,097.51		1,718.39		379.12	
Accumulated Leave Compensation		25,000.00			25,000.00				25,000.00	
Municipal Services Act		2,000.00			2,000.00				2,000.00	
Social Security System (O.A.S.I.)		6,424.82			6,424.82				6,424.82	
State Unemployment		4,877.07	12,153.25		17,030.32		12,238.16		4,792.16	
Defined Contribution Retirement Program		12,675.00	487.50		13,162.50		487.50		12,675.00	
Linden Roselle Sewerage Authority	-	44,469.00		_	44,469.00	_		_	44,469.00	
	\$	1,606,395.13	\$ 697,377.68	\$	2,303,772.81	\$	818,074.04	\$	1,494,221.92	8,523.15
R	<u>EF.</u>	А	A-24						A-1	
Cash Disbursements A-	4					\$	811,160.72			
	24					_	6,913.32			
						\$	818,074.04			

GRANT FUND

	REF.	
Balance, December 31, 2018	Α	\$ 165,246.59
Increased by: Cash Receipts	A-4	 12,893.82
Balance, December 31, 2019	Α	\$ 178,140.41
ANALYSIS OF BALANCE: Recycling Tonnage Click It or Ticket Grand Reopening Drive Sober or get Pulled Over Annual Comm. Program Grant Comcast/Franchise Renewal Lead Grant UCMG Distracted Driver Edward Byrne Memorial Justice		\$ 19,722.28 335.63 1,000.00 8,437.50 2,500.00 120,000.00 5,750.00 500.00 4,895.00 15,000.00
		\$ 178,140.41

GRANT FUND

SCHEDULE OF DUE CURRENT FUND

	REF.			
Balance, December 31, 2018 (Due to)	Α			\$ 27,961.53
Cash Receipts	A-4	\$	311,627.82	
Transfer from Current Fund	A-16		517,617.75	
		-		\$ 829,245.57
				857,207.10
Cash Disbursements	A-4	\$	418,906.18	
Transfer to Current Fund	A-16		522,334.75	
				 941,240.93
Balance, December 31, 2019 (Due from)	Α			\$ 84,033.83

<u>"A-20"</u>

CURRENT FUND

Balance, December 31, 2018	Α	\$ 3,943.00
Increased by:		
Cash Receipts	A-4	2,847.00
		\$ 6,790.00
Decreased by:		
Cash Disbursements	A-4	5,400.00
Balance, December 31, 2019	A	\$ 1,390.00

CURRENT FUND

SCHEDULE OF PREPAID TAXES

	REF.		
Balance, December 31, 2018	Α	\$	388,183.78
Increased by:			
Collection of 2020 Taxes	A-4 \$	391,898.22	
Tax Overpayments Applied	A-6	158,669.86	
			550,568.08
		\$	938,751.86
Decreased by:			
Applied to 2019 Taxes	A-8		383,585.24
Balance, December 31, 2019	Α	\$	555,166.62

CURRENT FUND

SCHEDULE OF COUNTY TAXES

	REF.		
Balance, December 31, 2018(Payable)	Α		\$ 41,812.20
Increased by: Balance, December 31, 2018(Payable) Added Taxes	A-1:A-8 A-1:A-8	\$ 7,293,540.90 112,078.05	 7,405,618.95
Decreased by: Cash Disbursements	A-4		 7,447,431.15 7,335,353.10
Balance, December 31, 2019(Payable)	Α		\$ 112,078.05
SCHEDULE OF LOCAL DIS	STRICT SCHOOL	<u>. TAX PAYABLE</u>	<u>"A-23"</u>
Balance, December 31, 2018(Payable)	Α		\$ 1,511,294.40
Increased by: School Tax Levy	A-1:A-8		\$ 24,630,195.00 26,141,489.40
Decreased by: Cash Disbursements	A-4		 26,330,161.40
Balance, December 31, 2019 (Prepaid)	Α		\$ 188,672.00

CURRENT FUND

SCHEDULE OF ENCUMBRANCES PAYABLE

	REF.		
Balance, December 31, 2018	Α		\$ 769,187.07
Increased by:			
Appropriations	A-3	\$ 845,489.12	
Appropriations Reserves	A-17	6,913.32	
		 	852,402.44
			\$ 1,621,589.51
Decreased by:			
Transferred to Appropriation Reserves	A-17	697,377.68	
Cash Disbursements	A-4	49,672.78	
		,	 747,050.46
Balance, December 31, 2019	Α		\$ 874,539.05

BOROUGH OF ROSELLE

CURRENT FUND

SCHEDULE OF DEFERRED CHARGES

	·		
BALANCE DECEMBER 31, 2019	381,038.15 8,523.15	389,561.30	۷
	₩	₩	
DECREASED	137,530.83 1,762.63	139,293.46	A-3
	↔	↔	
INCREASE	381,038.15 8,523.15	389,561.30	
	₩	↔	
BALANCE DECEMBER 31, 2018	137,530.83	139,293.46	۷
	φ	₩	
			REF.

Overexpenditure of Appropriations Overexpenditure of Appropriation Reserves

GRANT FUND

SCHEDULE OF ENCUMBRANCES PAYABLE

	REF.	
Balance, December 31, 2018	А	\$ 22,808.40
Increased by:		
Federal and State Grants Appropriated	A-14	26,779.53
		\$ 49,587.93
Decreased by:		
Transferred to Federal and State Grants		
Appropriated	A-14	 22,808.40
Balance, December 31, 2019	Α	\$ 26,779.53

5,390.00

BOROUGH OF ROSELLE

CURRENT FUND

SCHEDULE OF DUE STATE OF NEW JERSEY

	REF.	
Balance, December 31, 2019 and December 31, 2018	Α	\$ 248,717.95
		<u>"A-28"</u>
SCHEDULE OF DCA FEES - DUE ST	TATE OF NEW JERSEY	
Balance, December 31, 2018	A	\$ 10,253.00
Increased by: Cash Receipts	A-4	15,518.00
Oddi (Noocipio	A-4	\$ 25,771.00
Decreased by: Cash Disbursements	Λ.4	20 284 00
Casii Dispui sellielits	A-4	 20,381.00

Α

Balance, December 31, 2019

GRANT FUND

SCHEDULE OF DUE GENERAL CAPITAL FUND

		REF.	
Cash Receipts		A-4	\$ 60,000.00
Balance, December 31, 2019		Α	\$ 60,000.00
	CURRENT FUND SCHEDULE OF DUE PREPAID INSURAI	<u>NCE</u>	<u>"A-30"</u>
Increased by: Cash Disbursements		A-4	\$ 594,930.11
Balance, December 31, 2019		Α	\$ 594,930.11

TRUST FUND

SCHEDULE OF CASH COLLECTOR-TREASURER

	REF.	 ANIMAL COI	NTRO	DL FUND	OTHER TI	RUS	T FUNDS
Balance, December 31, 2018	В	\$	\$	12,166.60		\$	4,849,943.97
Increased by Receipts:							
Tax Title Lien Redemption and Premiums	B-2				2,587,698.44		
Due Current Fund	B-14:B-3	102.00			370,349.98		
Cash Receipts	B-4	579.00					
Animal Control License Fees	B-5	1,698.00					
Public Defender	B-6				9,688.51		
Payroll Deductions Payable	B-9				11,388,886.12		
Community Development Block Grant	B-10				31,500.00		
Miscellaneous Trusts	B-13				1,020,840.13		
Parking Offense Adjudication Act	B-7				5,298.00		
Special Law Enforcement	B-12				21,555.41		
SUI	B-8				9.70		
Due General Capital Fund	B-15				120,000.00		
		 		2,379.00		-	15,555,826.29
				14,545.60		\$	20,405,770.26
Decreased by Disbursements:							
Tax Title Lien Redemption and Premiums	B-2				2,199,355.89		
Due State of New Jersey	B-4	499.80					
State Unemployment Insurance	B-8				624.80		
Payroll Deductions Payable	B-9				11,325,086.12		
Special Law Enforcement	B-12				20,672.28		
Public Defender	B-6				800.00		
POAA	B-7				22,959.50		
Miscellaneous Trusts	B-13				1,481,135.11		
Due Current Fund	B-3:B-14	11.00			91,622.89		
				510.80		_	15,142,256.59
Balance, December 31, 2019	В		\$	14,034.80		\$_	5,263,513.67

TRUST OTHER

SCHEDULE OF RESERVE FOR TAX TITLE LIEN REDEMPTIONS AND PREMIUMS

	REF.	
Balance, December 31, 2018	В	\$ 2,538,499.67
Increased by:		
Cash Receipts	B-1	2,587,698.44
		\$ 5,126,198.11
Decreased by:		
Cash Disbursements	B-1	 2,199,355.89
Balance, December 31, 2019	В	\$ 2,926,842.22

TRUST FUND

SCHEDULE OF DUE CURRENT FUND - ANIMAL CONTROL TRUST FUND

	REF.				
Balance, December 31, 2018, (Due to)	В			\$	7,014.20
Increased by:					
Statutory Excess in Reserve for					
Animal Control Expenditures	B-5	\$	1,701.20		
Cash Receipts	B-1		102.00		1,803.20
				\$	8,817.40
Decreased by:				*	3,3 3
Cash Disbursements	B-1				11.00
D. I. O. O. O. O. (D. 1.)	Б			•	0.000.40
Balance, December 31, 2019, (Due to)	В			\$	8,806.40
SCHEDULE OF DUE STATE OF NEW	JERSEY - ANIMAL	CONTROL LIC	ENSE FEES		<u>"B-4"</u>
Balance, December 31, 2018	В			\$	513.00
Increased by:					
Cash Receipts	B-1				579.00
·				\$	1,092.00
Decreased by:				·	,
-					
Cash Disbursements	B-1				499.80
Cash Disbursements	B-1				499.80
Cash Disbursements Balance, December 31, 2019	B-1 B			\$	499.80 592.20

TRUST FUND

SCHEDULE OF RESERVE FOR ANIMAL CONTROL FUND EXPENDITURES

	REF.	
Balance, December 31, 2018	В	\$ 4,639.40
Increased by: Dog License Fees Collected Cash Receipts	B-1	\$ 1,698.00 6,337.40
Decreased by: Statutory Excess in Reserve for Animal Control Fund Expenditures	B-3	 1,701.20
Balance, December 31, 2019	В	\$ 4,636.20

LICENSE FEES COLLECTED					
YEAR		AMOUNT			
	•				
2018	\$	2,302.80			
2017		2,333.40			
	\$	4,636.20			

5,963.11

BOROUGH OF ROSELLE

TRUST FUND

SCHEDULE OF RESERVE FOR PUBLIC DEFENDER

	REF.		
Balance, December 31, 2018	В	\$	63,109.17
Increased by: Cash Receipts	B-1	\$	9,688.51 72,797.68
Decreased by: Cash Receipts	B-1		800.00
Balance, December 31, 2019	В	\$	71,997.68
SCHEDULE OF PARKING OFFENSE ADJU	DICATION AC	<u>T FUND</u>	<u>"B-7"</u>
Balance, December 31, 2018	В	\$	23,624.61
Increased by: Cash Receipts Decreased by:	B-1	\$	5,298.00 28,922.61
Cash Disbursements	B-1		22,959.50

В

Balance, December 31, 2019

TRUST FUND

SCHEDULE OF STATE UNEMPLOYMENT INSURANCE

	REF.	
Balance, December 31, 2018	В	\$ 71,092.59
Increased by: Cash Receipts	B-1	9.70 \$ 71,102.29
Decreased by: Cash Disbursements Cash Receipts	B-1	624.80
Balance, December 31, 2019	В	70,477.49

"B-9"

SCHEDULE OF PAYROLL DEDUCTIONS PAYABLE

Balance, December 31, 2018	В	\$ 318,671.95
Increased by: Cash Receipts	B-1	11,388,886.12 \$ 11,707,558.07
Decreased by: Cash Disbursements	B-1	11,325,086.12
Balance, December 31, 2019	В	\$382,471.95

TRUST FUND

SCHEDULE OF DUE FROM COUNTY OF UNION - COMMUNITY DEVELOPMENT BLOCK GRANT

	REF.		
	NELL.		
Balance, December 31, 2018	В	\$	56,500.00
Increased by:			
Grant Award	B-11	\$	32,250.00 88,750.00
Cash Receipts	D.4	·	
Cash Receipts	B-1		31,500.00
Balance, December 31, 2019	В	\$	57,250.00
			<u>"B-11"</u>
			<u> </u>
	SCHEDULE OF RESERVES FOR COUNTY OF UNION - <u>COMMUNITY DEVELOPMENT BLOCK GRANT</u>		
Dalamaa Daaamhan 24, 2040		Φ.	24 240 04
Balance, December 31, 2018	В	\$	34,210.91
Increased by: Grant Award	B-10		32,250.00
Balance, December 31, 2019	В	\$	66,460.91
			<u>"B-12"</u>
			<u> </u>
	SCHEDULE OF RESERVE FOR SPECIAL LAW ENFORCEMENT		
Balance, December 31, 2018	В	\$	74,501.34
Increased by:			
Cash Receipts	B-1		21,555.41
Decreased by:		\$	96,056.75
Cash Disbursements	B-1		20,672.28
Balance, December 31, 2019	В	\$	75,384.47

TRUST OTHER

SCHEDULE OF RESERVE FOR MISCELLANEOUS RESERVES

TRUST FUND

SCHEDULE OF DUE CURRENT FUND

	<u>REF.</u>	
Balance, December 31, 2018, (Due to)	В	\$ 263,056.09
Cash Receipts	B-1	370,349.98
Cash Disbursements	B-1	 91,622.89
Cash Receipts	В	\$ 541,783.18
		<u>"B-15"</u>
SCHEDU	ILE OF DUE GENERAL CAPITAL FUND	
Balance, December 31, 2018, (Due to)	В	\$ 155,425.48
Cash Receipts	B-1	120,000.00
Balance, December 31, 2019, (Due to)	В	\$ 275,425.48

GENERAL CAPITAL FUND

SCHEDULE OF CASH - TREASURER

	REF.		
Balance, December 31, 2018	С		\$ 483.81
Increased by Receipts: Budget Appropriations: Capital Improvement Fund Grants Accounts Receivable Serial Bonds Refund of Improvement Authorizations Premium of Bond Anticipation Notes Issued Bond Anticipation Notes Due Current Fund	C-6 C-7 C-11 C-8 C-1 C-13 C-14	\$ 100,000.00 2,007,507.75 9,695,000.00 171,754.65 293,853.25 34,768,236.00 2,200,000.00	\$ 49,236,351.65 49,236,835.46
Decreased by Disbursements: Due Current Fund Bond Anticipation Notes Due Trust Other Fund Due Grant Fund Contracts Payable	C-14 C-13 C-12 C-19 C-10	\$ 21,586,676.00 23,973,321.00 120,000.00 60,000.00 3,377,175.12	 49,117,172.12
Balance, December 31, 2019	С		\$ 119,663.34

GENERAL CAPITAL FUND

ANALYSIS OF GENERAL CAPITAL CASH AND INVESTMENTS

		BALANCE DECEMBER 31, 2019
Fund Balance	\$	660,696.96
Capital Improvement Fund		120,434.69
State Aid Accounts Receivable		(4,504,846.70)
Reserve for State Aid Accounts Receivable		351,003.05
Reserve for Basketball Court Improvements		42,500.00
Contracts Payable		1,233,976.14
Due Current Fund		(18,457,205.40)
Due Other Trust Fund		(275,425.48)
Due Grant Fund		(60,000.00)
Improvement Authorizations Funded (Listed on "C-8")		237,636.12
Unidentified Receipts		2,490.44
Reserve to Pay Debt		123,862.37
Bond Anticipation Notes Issued:		
Excess Note Proceeds as Set Forth on "C-5"		18,393,824.84
Unexpended Note Proceeds as Set Forth on "C-5"		2,857,155.09
Improvement Authorizations:		
Expended as Set Forth on "C-5"	_	(606,438.78)
	\$ =	119,663.34
	REF.	С

GENERAL CAPITAL FUND

SCHEDULE OF DEFERRED CHARGES TO <u>FUTURE TAXATION - FUNDED</u>

	REF.		
Balance, December 31, 2018	С		\$ 13,596,053.59
Increased by:			
Serial Bonds	C-11		9,695,000.00
			\$ 23,291,053.59
Decreased by:			
Payment of Green Trust Loan by Budget	C-9	\$ 9,253.97	
Payment of EIT Loan by Budget	C-17	77,607.54	
Bonds Paid by Budget	C-11	 605,000.00	
			 691,861.51
Balance, December 31, 2019	С		\$ 22,599,192.08

GENERAL CAPITAL FUND

SCHEDULE OF DEFERRED CHARGES TO FUTURE $\underline{\mathsf{TAXATION}} - \underline{\mathsf{UNFUNDED}}$

				ANALYSIS (OF BALANCE, DECEM	MBER 31, 2019
				FINANCED BY		
			BALANCE	BOND		UNEXPENDED
ORDINANCE			DECEMBER	ANTICIPATION		IMPROVEMENT
NUMBER	IMPROVEMENT DESCRIPTION		<u>31, 2019</u>	NOTES	EXPENDITURES	<u>AUTHORIZATIONS</u>
GENERAL IMPROVEMEN	ITS					
2251	Various Capital Improvements	\$	57,056.00 \$	57,056.00 \$	\$	
2292	Improvements to Sylvester Land Field		12,427.00		12,427.00	
2297/2485	Westbrook Flood Control Project		3,365,000.05	3,365,000.05		
2300	Various Road Improvements		59,195.00		59,195.00	
2314	Improvements to 911 Comm Syst.		73,731.00	73,731.00		
2342	Various Improvements		37,195.00	37,195.00		
2349	Acquisition of Ambulance		143,500.00		143,500.00	
2380	Various Improvements		1,344,180.80	1,344,180.80		
2478	Various Improvements		44.24	44.24		
2507	Acquisition of Property		190,000.00		190,000.00	
2510	Acquisition of Communication Systems		87,500.00	87,500.00	,	
2519	Various Improvements		0.35	0.35		
2533/2580	Improvements to CRRP		2,034,310.34	2,034,310.34		
2541	Various Improvements		2,704,520.82	2,704,520.82		
2547	Various Improvements		555,750.00	555,750.00		
2562	Various Improvements		3,240,839.75	3,240,839.75		
2579	Supplemental Appropriation Arminio Field		522,500.00	522,500.00		
2586	Various Improvements		2,351,782.81	2,351,782.81		
2601	Various Improvements		945,250.00	2,001,702.01	201,316.78	743,933.22
		\$	17,724,783.16 \$	16,374,411.16 \$	606,438.78 \$	743,933.22
			***************************************	*		
		REF.	С		C-3	
	Bond Anticipation Notes Less: Cash on Hand to Pay Notes -	C-13	\$	34,768,236.00		
	Various Ordinances	C-3		18,393,824.84		
			\$	16,374,411.16		
	Improvement Authorizations Unfunded	C-8			\$	3,601,088.31
	Less: Unexpended Proceeds of Bond Anticipation	C-3				2 057 155 00
	Notes Issued	U-3				2,857,155.09
					\$	743,933.22

GENERAL CAPITAL FUND

SCHEDULE OF CAPITAL IMPROVEMENT FUND

	REF.	
Balance, December 31, 2018	С	\$ 70,184.69
Increased by: 2019 Appropriations	C-2	\$ 100,000.00 \$ 170,184.69
Decreased by: Appropriated to Finance Improvement Authorizations	C-8	49,750.00
Balance, December 31, 2019	С	\$ 120,434.69
SCHEDULE OF GRANTS ACCO	DUNTS RECEIVABLE	<u>"C-7"</u>
Balance, December 31, 2018	С	\$ 5,867,354.45
Increased by: Improvement Authorizations	C-8	\$ 6,512,354.45
Decreased by: Cash Receipts	C-2	2,007,507.75
Balance, December 31, 2019	С	\$ 4,504,846.70
Pledged to: Ordinance Reserve for Receivables	\$ 4,153,843.65 C 351,003.05	

BOROUGH OF ROSELLE

GENERAL CAPITAL FUND

SCHEDULE OF IMPROVEMENT AUTHORIZATIONS

ORDINANCE		ORDIN	ORDINANCE	BALANCE DECEMBER 31, 2018	ICE 31, 2018	2019			BALANCE DECEMBER 31 2019	CE 31, 2019
NUMBER	IMPROVEMENT DESCRIPTION	DATE	AMOUNT	FUNDED	UNFUNDED	AUTHORIZATIONS	EXPENDED	REFUNDS	FUNDED	UNFUNDED
2181	Various Improvements	2/27/03 \$	1,031,738.26 \$	28,289.42 \$	€	↔		↔	28,289.42 \$	
2206	Various Improvements	4/21/04	2,298,241.00	3,575.00			3,575.00			
2297/2485	Westbrook Flood Control Project	4/16/08	11,700,000.00		114,352.27		1,080.00			113,272.27
2340	Various Road Improvements	7/15/09	1,600,000.00	30,275.06				23,295.00	53,570.06	
2407	Sanitary Sewer System Improvements	9/21/11	2,900,000.00	162,029.33			16,295.00		145,734.33	
2459	Acq. Of Property	7/17/13	403,000.00	8,164.05					8,164.05	
2478	Various Improvements	1/22/14	5,746,733.00		1,922.50				1,878.26	44.24
2510	Acquisition of Communication Systems	11/12/14	1,750,000.00		25,882.00					25,882.00
2533/2580	Improvements to CRRP	3/9/16	1,700,000.00		134,094.66		134,094.66			
2541	Various Improvements	6/15/16	3,490,500.00		279,015.28		76,065.32			202,949.96
2547	Various Improvements	9/21/16	585,000.00		317,098.53		(3,575.00)			320,673.53
2562	Various Improvements	6/14/17	5,539,000.00		536,627.72		669,023.17	141,459.65		9,064.20
2579	Imp.s Arminio Field	4/11/18	1,500,000.00	172,331.82	522,500.00		428,825.68			266,006.14
2586	Various Improvements	8/23/18	3,665,603.00	1,053,828.41	2,351,782.81		1,493,348.47	7,000.00		1,919,262.75
2601	Various Improvements	7/17/19	1,640,000.00			1,640,000.00	896,066.78			743,933.22
			₩	1,458,493.09 \$	4,283,275.77 \$	1,640,000.00 \$	3,714,799.08	171,754.65 \$	237,636.12 \$	3,601,088.31
			REF.	O	O		C-10	C-2	C:C-3	C:C-5
	Deferred Charges to Future Taxation-Unfunded Grants Capital Improvement Fund		C-7 C-6		₩	945,250.00 645,000.00 49,750.00				
					€	1,640,000.00				

\$____1,233,976.14

BOROUGH OF ROSELLE

GENERAL CAPITAL FUND

SCHEDULE OF GREEN TRUST LOANS PAYABLE

	REF.		
Balance, December 31, 2018	С	\$	42,587.32
Decreased by: Loans Paid by Budget	C-4	_	9,253.97
Balance, December 31, 2019	С	\$	33,333.35
SCHEDULE OF CO	ONTRACTS PAYABLE		<u>"C-10"</u>
Balance, December 31, 2018	С	\$	896,352.18
Increased by: Charges to Improvement Authorizations Decreased by:	C-8	\$	3,714,799.08 4,611,151.26
Cash Disbursements	C-2 \$ 3,377,175.12	<u> </u>	3,377,175.12

С

Balance, December 31, 2019

GENERAL CAPITAL FUND

SCHEDULE OF GENERAL SERIAL BONDS

BALANCE	DECEMBER	31, 2019																7,519,000.00													4,326,000.00
		DECREASED	€9															430,000.00													175,000.00
		INCREASED	↔																												
BALANCE	DECEMBER	<u>31, 2018</u>	\$ 7,949,000.00									7,949,000.00										4,501,000.00									
			s																												
	INTEREST	RATE	2.000%	2.000%	2.000%	2.000%	2.000%	2.000%	2.000%	2.000%	3.000%	3.000%	3.000%	3 000%	3 000%	3,000%	0.000.0	3.000%	2.000%	2.000%	3.000%	3.000%	3.000%	3.000%	3.000%	3.000%	3.000%	3.000%	3.000%	3.000%	3.000%
	BALANCE, DECEMBER 31, 2019	AMOUNT	435,000.00	440,000.00	450,000.00	460,000.00	470,000.00	480,000.00	490,000.00	505,000.00	515,000.00	530,000.00	545,000.00	550 000 00	550,000,00	550,000,00	200,000,000	549,000.00	295,000.00	306,000.00	310,000.00	320,000.00	325,000.00	330,000.00	340,000.00	350,000.00	350,000.00	350,000.00	350,000.00	350,000.00	350,000.00
	DECEME		s																												
	BALANCE, [DATE	05/01/20	05/01/21	05/01/22	05/01/23	05/01/24	05/01/25	05/01/26	05/01/27	05/01/28	05/01/29	05/01/30	05/01/31	05/01/32	05/01/33	00/10/10	05/01/34	03/01/20	03/01/21	03/01/22	03/01/23	03/01/24	03/01/25	03/01/26	03/01/27	03/01/28	03/01/29	03/01/30	03/01/31	03/01/32
	ORIGINAL	ISSUE	8,499,000.00																4,676,000.00												
	DATE OF	ISSUE	05/01/16 \$																02/23/17												
		PURPOSE	Various General Improvements																General Improvements												

BOROUGH OF ROSELLE

GENERAL CAPITAL FUND

SCHEDULE OF GENERAL SERIAL BONDS

BAI ANCE	DECEMBER	<u>31, 2019</u>															9,695,000.00	21,540,000.00	O
		<u>DECREASED</u>	\$															\$ 00:000.00	C-4
		INCREASED	\$														9,695,000.00	\$,695,000.00 \$	C-2:C-4
BALANCE	DECEMBER	<u>31, 2018</u>	\$															12,450,000.00 \$	O
	REST	비	\$ %0	%0	%0	%0	%0	%0	%0	%0	%0	.2%	%0:	.2%	%0	%0	.2%	₩	REF.
	INTEREST	RATE	2.000%	2.000%	2.000%	2.000%	4.00	4.00	4.00	4.00	4.00	2.125%	2.250%	2.375%	2.500%	2.500%	2.625%		
MATURITIES OF BONDS OLITSTANDING	BALANCE, DECEMBER 31, 2019	AMOUNT	340,000.00	340,000.00	505,000.00	515,000.00	530,000.00	540,000.00	555,000.00	570,000.00	585,000.00	600,000.00	615,000.00	635,000.00	655,000.00	670,000.00	680,000.00		
FURITIES OF BOY	SECEME		↔														9		
MATURI	BALANCE, [DATE	11/15/20	11/15/21	11/15/22	11/15/23	11/15/24	11/15/25	11/15/26	11/15/27	11/15/28	11/15/29	11/15/30	11/15/31	11/15/32	11/15/33	11/15/2034-2036		
	ORIGINAL	ISSUE	9,695,000.00														_		
	DATE OF	ISSUE	10/30/19																
		PURPOSE	Various General Improvements																

GENERAL CAPITAL FUND

SCHEDULE OF DUE OTHER TRUST FUND

	REF.	
Balance, December 31, 2018 (Due From)	С	\$ 155,425.48
Cash Disbursements	C-2	 120,000.00
Balance, December 31, 2019 (Due From)	С	\$ 275,425.48

BOROUGH OF ROSELLE

GENERAL CAPITAL FUND

SCHEDULE OF BOND ANTICIPATION NOTES

ORDINANCE NUMBER

IMPROVEMENT DESCRIPTION	ORIGINAL AMOUNT ISSUED	DATE OF ISSUE OF ORIGINAL <u>NOTE</u>	DATE OF <u>ISSUE</u>	DATE OF MATURITY	INTEREST RATE	BALANCE DECEMBER 31, <u>2018</u>	INCREASED	DECREASED	BALANCE DECEMBER 31, <u>2019</u>
Various Capital Improvements (**) Improvements to 011 Communication System	799,000.00	5/22/07	2/21/19	1/15/20	2.500%	\$ 540,188.00 \$	482,714.00 \$	540,188.00 \$	482,714.00
Various Improvements	90.250.00		2/21/19	1/15/20	2.500%	47.222.00	37.195.00	47.222.00	37.195.00
Various Improvements	1,782,150.00		2/21/19	1/15/20	2.500%	1,440,105.00	1,393,936.00	1,440,105.00	1,393,936.00
Acquisition of Communication Systems	1,662,500.00		2/21/19	1/15/20	2.500%	1,574,500.00	1,487,000.00	1,574,500.00	1,487,000.00
Westbrook Flood Project	3,500,000.00		2/21/19	1/15/20	2.500%	3,410,000.00	3,365,697.00	3,410,000.00	3,365,697.00
Supplemental Armino Field	500,000.00		2/21/19	1/15/20	2.500%		500,000.00		200,000.00
Various Improvements	2,000,000.00		2/21/19	1/15/20	2.500%		2,000,000.00		2,000,000.00
Various Improvements	2,417,408.00		9/4/19	1/15/20	1.320%	2,335,905.00	2,254,401.24	2,335,905.00	2,254,401.24
Various Improvements	3,189,732.00		9/4/19	1/15/20	1.320%	3,071,155.00	2,952,577.60	3,071,155.00	2,952,577.60
Improvements to CRRP	1,615,000.00		9/4/19	1/15/20	1.320%	1,615,000.00	1,559,310.34	1,615,000.00	1,559,310.34
Various Improvements	1,577,567.00		9/4/19	1/15/20	1.320%	1,577,567.00	1,524,270.82	1,577,567.00	1,524,270.82
Various Improvements	1,300,373.00		9/4/19	1/15/20	1.320%	1,300,373.00	1,300,373.00	1,300,373.00	1,300,373.00
Various Improvements	1,230,250.00		11/19/19	11/18/20	2.000%	1,230,250.00	1,230,250.00	1,230,250.00	1,230,250.00
Various Improvements	1,577,567.00		11/19/19	11/18/20	2.000%		1,524,271.00		1,524,271.00
Various Improvements	555,750.00		11/19/19	11/18/20	2.000%	555,750.00	555,750.00	555,750.00	555,750.00
Westbrook Flood Project	3,500,000.00		11/19/19	11/18/20	2.000%	3,365,000.00	3,320,696.00	3,365,000.00	3,320,696.00
Various Improvements	2,407,145.00	•	11/19/19	11/18/20	2.000%		2,407,145.00		2,407,145.00
Various Improvements	1,300,373.00		11/19/19	11/18/20	2.000%		1,300,374.00		1,300,374.00
Improvements to 911 Communication System	122,591.00		11/19/19	11/18/20	2.000%		64,301.00		64,301.00
Various Improvements	90,250.00		11/19/19	11/18/20	2.000%		27,167.00		27,167.00
Various Improvements	1,782,150.00		11/19/19	11/18/20	2.000%		1,347,766.00		1,347,766.00
Improvements to CRRP	1,615,000.00		11/19/19	11/18/20	2.000%		1,559,310.00		1,559,310.00
Supplemental Armino Field	500,000.00	_	11/19/19	11/18/20	2.000%		500,000.00		200,000.00
Various Improvements	2,407,145.00	2/21/19	11/19/19	11/18/20	2.000%	2,407,145.00	2,000,000.00	2,407,145.00	2,000,000.00
						\$ 24,553,321.00 \$	34,768,236.00	\$ 24,553,321.00 \$	34,768,236.00
					REF.	U	C-2		C:C-5
			Cash Disbursements Notes Paid by Budget	nts dget	C-5		€9	580,000.00	
							67	\$ 24,553,321.00	

2,490.44

BOROUGH OF ROSELLE

GENERAL CAPITAL FUND

SCHEDULE OF DUE FROM CURRENT FUND

	REF.		
Balance, December 31, 2018 (Due To)	С	\$	929,470.60
Cash Receipts	C-2	\$	2,200,000.00 3,129,470.60
Cash Disbursements	C-2	_	21,586,676.00
Balance, December 31, 2019 (Due From)	С	\$_	18,457,205.40
SCHEDULE OF RESERVE FOR BA	ASKETBALL COURT IMPROVE	MEN]	<u>"C-15"</u> <u>「S</u>
Balance, December 31, 2019 and December 31, 2018	С	\$_	42,500.00
OCHEDINE OF BESERVE			<u>"C-16"</u>
SCHEDULE OF RESERVE I	FOR UNIDENTIFIED RECEIPTS	<u> </u>	
Balance, December 31, 2019 and	0	•	0.400.44

С

December 31, 2018

\$ 123,862.37

BOROUGH OF ROSELLE

GENERAL CAPITAL FUND

SCHEDULE OF ENVIRONMENTAL INFRASTRUCTURE LOAN PAYABLE

		REF.	
Balance, December 31, 2018		С	\$ 1,103,466.27
Decreased by: Paid by Budget		C-4	 77,607.54
Balance, December 31, 2019		С	\$ 1,025,858.73
			<u>"C-18"</u>
	SCHEDULE OF RES	SERVE TO PAY DEBT	
Balance, December 31, 2019	and		

С

December 31, 2018

GENERAL CAPITAL FUND

SCHEDULE OF DUE TO GRANT FUND

Ingragged by	REF.	
Increased by: Cash Disbursements	C-2	\$ 60,000.00
Balance, December 31, 2019	С	\$ 60,000.00

GENERAL CAPITAL FUND

SCHEDULE OF BONDS AND NOTES AUTHORIZED BUT NOT ISSUED

ORDINANCE <u>NUMBER</u>	IMPROVEMENT AUTHORIZATION	BALANCE DECEMBER 31, 2019
2292 2300 2349 2507 2601	Improvements to Sylvester Land Field Various Road Improvements Acquisition of Ambulance Acquisition of Property Various Improvements	\$ 12,427.00 59,195.00 143,500.00 190,000.00 945,250.00
		\$ 1,350,372.00

PUBLIC ASSISTANCE TRUST FUND

SCHEDULE OF PUBLIC ASSISTANCE CASH-TREASURER

	REF.	P.A.T.F. I ACCOUNT		FUND <u>TOTAL</u>
Balance, December 31, 2019 and December 31, 2018	E	\$ 13,800.34	\$_	13,800.34

PUBLIC ASSISTANCE TRUST FUND

SCHEDULE OF PUBLIC ASSISTANCE CASH AND RECONCILIATION PER N.J.S.A. 40A:5-5

	REF.			
Balance, December 31, 2019 and Balance, June 30, 2020	E-1		\$ <u></u>	13,800.34
Reconciliation, June 30, 2020 Balance on Deposit Per Statement of:		P.A.T.F. I ACCOUNT		<u>TOTAL</u>
TD Bank Account #7861791270		\$ 13,800.34	\$_	13,800.34
Balance, June 30, 2020		\$ 13,800.34	\$_	13,800.34

PUBLIC ASSISTANCE TRUST FUND

SCHEDULE OF PUBLIC ASSISTANCE CASH AND RECONCILIATION AS OF DECEMBER 31, 2019

Balance, December 31, 2019 and December 31, 2018		\$ 13,800.34
Reconciliation, December 31, 2019 Balance on Deposit Per Statement of:	P.A.T.F. I ACCOUNT	<u>TOTAL</u>
TD Bank Account #7861791270	\$ 13,800.34	\$ 13,800.34
Balance, December 31, 2019	\$ 13,800.34	\$ 13,800.34

<u>PART II</u>
BOROUGH OF ROSELLE
STATISTICAL DATA
<u>LIST OF OFFICIALS</u>
GENERAL COMMENTS AND RECOMMENDATIONS
FISCAL YEAR ENDED DECEMBER 31, 2019

STATEMENT OF OPERATIONS AND CHANGE IN FUND BALANCE - CURRENT FUND

		20	19		201	18
		<u>AMOUNT</u>	<u>%</u>		<u>AMOUNT</u>	<u>%</u>
REVENUE AND OTHER INCOME REALIZED						
Fund Balance Utilized Miscellaneous - From Other Than	\$	2,375,000.00	3.07%	\$	2,350,000.00	3.11%
Local Property Tax Levies		9,305,571.96	12.02%		9,212,708.45	12.21%
Collection of Current Tax Levy Collection of Delinquent Taxes and		63,306,016.68	81.80%		61,731,748.17	81.80%
Tax Title Liens	_	2,406,613.82	3.11%		2,174,726.06	2.88%
Total Income	\$	77,393,202.46	100.00%	\$	75,469,182.68	100.00%
<u>EXPENDITURES</u>						
Budget Expenditures:						
Municipal Purposes	\$	40,825,666.47	55.40%	\$	40,569,063.03	55.29%
County Taxes		7,405,618.95	10.05%		7,335,312.16	10.00%
Local School Taxes		24,630,195.00	33.42%		24,147,250.00	32.91%
Other Expenditures	_	835,062.72	1.13%	_	1,318,059.66	1.80%
<u>Total Expenditures</u>	\$	73,696,543.14	100.00%	\$_	73,369,684.85	100.00%
Excess in Revenue	\$	3,696,659.32		\$	2,099,497.83	
Adjustments to Income Before Surplus:						
Expenditures Included Above Which are by Statute Deferred Charges to Budget of Succeeding Year	_	381,038.15		_	137,530.83	
Statutory Excess to Fund Balance	\$	4,077,697.47		\$	2,237,028.66	
Fund Balance, January 1	_	4,086,168.84		_	4,199,140.18	
5	\$	8,163,866.31		\$	6,436,168.84	
Decreased by: Utilization as Anticipated Revenue	_	2,375,000.00		_	2,350,000.00	
Fund Balance, December 31	\$	5,788,866.31		\$_	4,086,168.84	
		0.00			0.00	

COMPARATIVE SCHEDULE OF TAX RATE INFORMATION

	<u>2019</u>	<u>2018</u>	<u>2017</u>
Tax Rate	<u>\$8.350</u>	<u>\$8.304</u>	<u>\$8.259</u>
Apportionment of Tax Ra	te:		
Municipal	4.172	4.163	4.151
Library	0.060	0.060	0.059
County	0.940	0.946	0.942
Local School	3.178	3.135	3.107

Assessed Valuations:

2019	<u>\$775,227,124.00</u>		
2018		\$770,272,562.00	
2017			<u>\$771,341,465.00</u>

COMPARISON OF TAX LEVIES AND COLLECTION CURRENTLY

A study of the tabulation could indicate a possible trend in future tax levies. A decrease in the percentage of current collection could be an indication of a probable increase in future tax levies.

		CURRENTLY	
		CASH	PERCENTAGE OF
<u>YEAR</u>	TAX LEVY	COLLECTION	COLLECTIONS
2019	\$65,726,384.88	\$63,306,016.68	96.32%
2018	\$64,371,695.59	\$61,731,749.17	95.90%
2017	\$64,026,277.36	\$61,398,396.49	95.90%

DELINQUENT TAXES AND TAX TITLE LIENS

This tabulation includes a comparison, expressed in percentage of the total of delinquent taxes and tax title liens, in relation to the tax levies of the last three years.

		AMOUNT OF		
	AMOUNT OF TAX	DELINQUENT	TOTAL	PERCENTAGE
<u>YEAR</u>	TITLE LIENS	<u>TAXES</u>	DELINQUENT	OF TAX LEVY
2019	\$664,925.35	\$2,107,084.59	\$2,772,009.94	4.22%
2018	\$590,171.53	\$2,415,110.21	\$3,005,281.74	4.67%
2017	\$584,828.51	\$2,287,342.09	\$2,872,170.60	4.49%

PROPERTY ACQUIRED BY TAX TITLE LIEN LIQUIDATION

The value of property acquired by liquidation of tax title liens on December 31, on the basis of the last assessed valuation of such properties was as follows:

<u>YEAR</u>	<u>AMOUNT</u>
2019	\$2,180,332.00
2018	\$2,180,332.00
2017	\$2,027,232.00

COMPARATIVE SCHEDULE OF FUND BALANCES

			UTILIZED IN
		BALANCE	BUDGET OF
		DECEMBER 31	SUCCEEDING YEAR
	2019	\$5,788,866.31	\$2,675,000.00
	2018	\$4,199,140.18	\$2,350,000.00
Current Fund	2017	\$3,381,807.91	\$1,850,000.00
	2016	\$2,407,426.94	\$1,500,000.00
	2015	\$1,148,187.50	\$563,915.00

OFFICIALS IN OFFICE AND SURETY BONDS

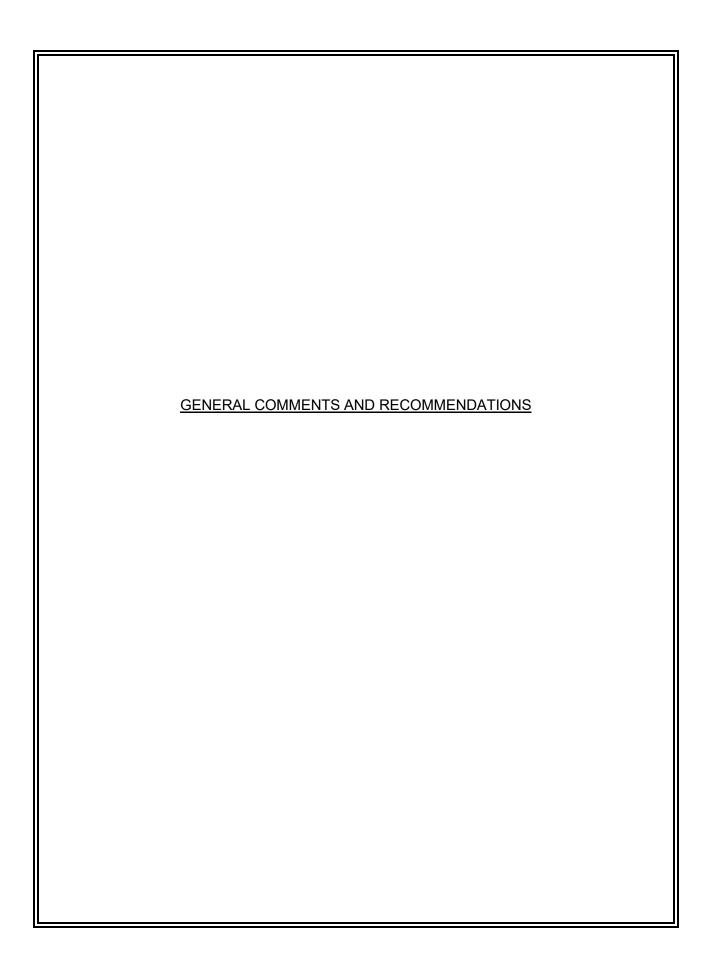
The following officials were in office during the period under audit:

<u>NAME</u>	<u>TITLE</u>	AMOUNT OF BOND
Christine Dansereau	Mayor	**
Reginald Atkins	Council President	**
Cynthia Johnson	Councilwoman	**
Denise Wilkerson	Councilwoman	**
Brandon Bernier	Councilman	**
John Fortuna	Councilman	**
Kim Shaw	Councilwoman	**
Jack Layne	Acting Administrator	**
Lydia Massey	Acting Clerk	**
Anders Hasseler	Chief Financial Officer	*
Carl Marshall	Magistrate	*
Vivian Hoff	Court Administrator to 9/1/19	*
Joann Papa	Acting Court Administrator from 3/25/19	**
Joann Papa	Deputy Court Administrator	**
Karen Brown	Borough Attorney	**
Michael Schnurr	Tax Collector	*
Pamela Steele	Tax Assessor	**
Brian Barnes	Police Chief	**
Paul Mucha	Fire Chief to 6/28/19	**

^{**}Blanket Position Bonds for each Public Official or Employee

^{*1,000,000.00} Bond -Fidelity Deposit Co. of MD.

THIS PAGE INTENTIONALLY LEFT BLANK



GENERAL COMMENTS

CONTRACTS AND AGREEMENTS REQUIRED TO BE ADVERTISED FOR (N.J.S.A. 40A:11-4)

Every contract or agreement for the performance of any work or the furnishing or hiring of any materials or supplies, the cost or the contract price whereof is to be paid with or out of public funds, not included within the terms of Section 3 of this act, shall be made or awarded only by the governing body of the contracting unit after public advertising for bids and bidding therefore, except as is provided otherwise in this act or specifically by any other law. No work, materials or supplies shall be undertaken, acquired or furnished for a sum exceeding in the aggregate the amount set forth in or the amount calculated by the Governor pursuant to Section 3 of P.L. 1971 c. 198 (C.40A:11-3), except by contract or agreement.

Effective July 1, 2015, the bid threshold was \$17,500.00. The Borough increased the bid threshold to \$40,000.00 by appointing a Qualified Purchasing Agent (QPA).

The minutes indicated that bids were requested by public advertising for the following items:

Road Improvements
Summer Camp Food Services
Building Alterations

Inasmuch as the system of records did not provide for an accumulation of payments for categories for the performance of any work or the furnishing or hiring or any materials or supplies, the results of such an accumulation could not reasonably be ascertained. Disbursements were reviewed, however, to determine whether any clear cut violations existed.

The minutes indicate that resolutions authorizing contracts or agreements for "Professional Services" per N.J.S.A. 40A:11-5 were awarded during 2019 for the professional services:

Labor Counsel
Municipal Auditor
Engineering Services
Other Legal Services
Consultants
Tax Appeal Counsel
Special Counsel
Architect
Nursing Services
Appraiser

COLLECTION OF INTEREST ON DELINQUENT TAXES AND ASSESSMENTS

The statute provides the method for authorizing interest and the maximum rates to be charged for the nonpayment of taxes or assessments on or before the date when they would become delinquent.

The governing body on March 20, 2019 adopted the following resolution authorizing interest to be charged on delinquent taxes:

"BE IT RESOLVED by the Mayor and Council of the Borough of Roselle that the Tax Collector is required to collect interest on delinquent taxes at the rate of eight (8%) percent per annum upon delinquent taxes, assessments and other municipal charges on the first One Thousand Five Hundred (\$1,500.00) dollars of the delinquency and at the rate of eighteen (18%) percent on any amount in excess of One Thousand Five Hundred (\$1,500.00) dollars.

BE IT FURTHER RESOLVED that the Tax Collector shall grant a grace period of ten days within which an installment of taxes, assessment or municipal charge may be received without an additional charge for interest, and

BE IT FURTHER RESOLVED that any installment received after the expiration date of this grace period would bear interest from the due date."

It appears from our examination of the records that interest was collected in accordance with the foregoing resolution.

TAX TITLE LIENS

The last tax sale was held on December 3, 2019.

The following comparison is made of the number of tax title liens on December 31 of the last three years:

<u>YEAR</u>	NUMBER OF LIENS
2019	17
2018	21
2017	15

It is essential to good management that all means provided by statute be utilized to liquidate tax title liens in order to get such properties back on a taxpaying basis.

VERIFICATION OF DELINQUENT TAXES AND OTHER CHARGES

A test verification of delinquent charges and current payments was made in accordance with the regulations of the Division of Local Government Services, including the mailing of verification notices as follows:

	IYP
_	

Payment of 2020	50
Payment of 2019	50
Delinquent Taxes	50

OTHER COMMENTS

Interfund Balances

As a general rule, all interfund balances should be closed out before the end of the year. Transactions invariably occur in one fund which require a corresponding entry to be made in another fund, thus creating interfund balances. There are interfund balances open at December 31, 2019 on the balance sheets of the Borough.

Municipal Court

We noted several tickets in excess of 6 months old on the "Assigned Not Issued" report.

The fines and costs and bail bank accounts were not reconciled with the ATS/ACS computer system.

Open Items of bail on deposit were not reconciled with the balance in the bail bank account.

Payroll

We noted that the Borough did not have a contract with the outside payroll service provider that meets the requirements of N.J.A.C. 5:30-17.6.

We noted that the Borough did not confirm the payroll disbursements for State taxes debited to the Borough's Payroll Agency Bank Account by the third party payroll provider.

Treasurer

The balance on deposit in the Tax Title Lien Redemption Bank Account was not reconciled with the records maintained in the Tax Collectors office.

The General Ledgers were not adequately maintained and reconciled to the subsidiary and tax ledgers and reports on a timely basis.

We noted numerous grants receivable and appropriated grant reserves from prior years which should be reviewed for possible collection or cancellation.

Bank Reconciliations were not prepared on a timely basis.

The Borough has not maintained a complete encumbrance accounting system in accordance with the minimum requirements as promulgated by the Division of Local Government Services. We noted that numerous purchase orders are not charged as financial obligations to the amounts appropriated when issued; instead, the amounts appropriated are charged when the bills are actually paid. As a result, several over expenditures occurred.

OTHER COMMENTS (CONTINUED)

Departments

The audit of the condition of records maintained by the various departments of the Borough were designed to determine whether minimum levels of internal controls and accountability were maintained, that cash receipts were deposited or turned over to the Treasurer within 48 hours per N.J.S.A. 40A:5-15 and that the amounts collected were in accordance with various ordinances, statutes, contracts or agreements. Our audit revealed the following exceptions:

Public Works:

An adequate detailed cash receipts ledger was not maintained.

Zoning:

An adequate detailed cash receipts ledger was not maintained.

Receipts collected were not always turned over to the Treasurer within 48 hours per N.J.S.A. 40A:5-15.

Police:

An adequate detailed cash receipts ledger was not maintained.

Construction:

An adequate detailed cash receipts ledger was not maintained for several months.

Fixed Assets

The Fixed Assets Ledger was not completely maintained in accordance with N.J.A.C. 5:30-5.6.

RECOMMENDATIONS

*That the Municipal Court investigate and clear all tickets on the "Assigned But Not Issued Report."

That the Municipal Court reconcile the analysis of cash bail on hand with the reconciled cash balance on a monthly basis.

That the Municipal Court reconcile the fines and costs and bail bank accounts with the ATS/ACS computer system on a monthly basis.

*That the Borough's obtain a contract for the third party payroll provider in accordance with N.J.A.C. 5:30-17 and Local Finance Notice 2003-15.

*That the Borough confirm the payroll disbursements for State taxes debited to the Borough's Payroll Agency Bank Account by the third party payroll provider.

*That the balance in the Tax Title Lien Redemption Bank Account be reconciled with the records maintained in the Tax Collector's office.

*That the General Ledgers be adequately maintained and reconciled to the subsidiary tax and appropriations ledgers reports on a timely basis.

*That all grant receivable and appropriated reserve balances be reviewed for possible, collection, cancellation or expenditure as appropriate.

*That all Treasurer's bank accounts be reconciled on a timely basis.

*That a complete encumbrance accounting system be maintained in accordance with N.J.A.C. 5:30-5.2.

*That sufficient appropriation balances be available prior to the commitment or expenditure of funds.

That all Borough Departments:

*Either Deposit or remit all receipts to the Treasurer within 48 hours per N.J.S.A. 40A:5-15.

*Maintain adequate records for of all cash receipts collected and that they be reconciled with the Treasurer on a monthly basis.

*That the Fixed Asset Ledger be completely maintained in accordance with N.J.A.C. 5:30-5.6.

*Prior Year Recommendations